### successful cements





### DENTALPRODUCTSREPO

#### **Isolite Systems**

#### **ENHANCED**

Use the Isovac<sup>™</sup> dental isolation adapter for optimal isolation.

G-CEM LINKAGE



#### GC America

#### **HIGH BOND**

Self-adhesive resin



#### DURABILITY

cement provides wear resistance, bond strength. MORE ON PAGE 6

#### Kerr Corp.

#### **QUICK CHARGING** CURING **D**

This LED curing light is loaded with features. **MORE ON PAGE 6** 



### **GET ZIRCONIA**

Dr. Frank Milnar on adjusting and polishing using the LD0707 system from KOMET USA.

#### are you a

### **TECHNIQUE GEEK?**Get the newsletter that delivers the step-by-steps

you love. Subscribe at dentalproductsreport.com.



#### THE LIST

#### Top 5 ways to maintain equipment

Tips to help clinicians keep equipment like new.

#### **EVENT EXCLUSIVE**

#### ☐ Today's top technology

A close look at four of the Pride Institute's "Best of Class" honorees.

**Dentistry's Complete & Accelerated** RANSFORMATION

Reveals 10 **CUTTING-EDGE STRATEGIES** 

Proven to Transform Your Dental Practice Into A

PROFITABLE & REWARDING **BUSINESS** ... and MULTIPLY YOUR INCOME

More Than You Ever **Dreamed Possible!** 





MAIL Back the card on the next page for free

Practice is doing to win over patients for life and

set their Practice apart from the competition.



**FAX** Back the card on the next page to (866) 651-6445



GO TO www.FreePTSeries.com

#### ONLY 197 FREE CD SETS AVAILABLE THROUGH SEPTEMBER 30TH, 2013

#### BAD ECONOMY, THRIVING PRACTICE MASTER CASE PRESENTATION THE TRUTH ABOUT MONEY DISC 2 DISC Discover a strategy to ensure your Practice Get your Practice to produce more income than Learn the secret to mastering the art of will not just survive, but thrive in spite of an you ever thought possible and get out of debt persuasion in dentistry so you can get every patient to say "YES" to what you know they need. uncertain & unstable economy. sooner than you ever imagined! EFFECTIVE STAFF INCENTIVES IMPORTANCE OF A VISION DOUBLE YOUR DISC . FOR YOUR PRACTICE PRODUCTION Learn how to create a "vision" for your Learn how to create effective staff incentives that Learn the 5 strategies you can start using tomorrow to double your production without Practice that will make practicing more will significantly increase their productivity and purposeful, profitable, & fun! turn them into revenue producers. doubling the time you spend seeing patients. 10 WAYS TO INCREASE **CREATE YOUR CRUSH YOUR** THE EFFECTIVENESS OF YOUR MARKETING DISC **EXIT STRATEGY** COMPETITION Discover the 22 things a \$12 Million Dental Learn how to create your exit strategy from

YOUR LIFEBLOOD: DISC **NEW PATIENTS** 

dentistry that will allow you to live the lifestyle

you want and be financially free when you retire!

Discover the One Strategy to Add 10%-50% More New Patients to Your Practice With No Additional Marketing Expense... Guaranteed!

Find out how to become a better marketer and

get better results out of the marketing you do!

### **ONLY 197 FREE CD SETS AVAILABLE!**

#### **EXCLUSIVELY FOR**

**Dental Products Report<sup>®</sup> Subscribers** 

Through September 30th, 2013

#### STEP #1: FILL OUT THIS FORM

Doctor's Name
Address
City/St/Zip
Office Phone #
Doctor's Email

#### STEP #2: MAIL BACK FREE OR FAX TO 866.651.6445

The information you're going to receive is very important and very confidential, therefore we will be sending you an email upon shipment so you'll know when to look for your package to arrive. By submitting your information, you are agreeing to have a mystery call of your office included in this package.





NO POSTAGE NECESSARY IF MAILED IN THE UNITED STATES

### **BUSINESS REPLY MAIL**

FIRST-CLASS MAIL PERMIT NO. 447 ALPHARETTA, GA

POSTAGE WILL BE PAID BY ADDRESSEE

PRACTICE TRANSFORMATION SERIES 4125 OLD MILTON PKWY ALPHARETTA, GA 30005-9917



### successful cements





### DENTALPRODUTSREPORT

DISCOVERY. ADOPTION. SUCCESS

dentalproductsreport.com

advertisement Dentistry's Complete & Accelerated **ORDER YOUR** FREE CD SET! Only 197 Sets Available
Exclusive for Dental Products Report® Subscribers Until September 30th, 2013





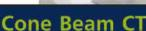


#### **Electronic Services**

Communication has changed dramatically in the past decade. Social media, such as Facebook, Twitter, and blogs, are critical for keeping in contact with patients. Reputational Marketing is the new buzzword as many people now go online to read dentist reviews before they make

Demandforce







Cone Beam CT or 3D imaging systems are significantly more accurate than film-based systems and can reduce radiation by up to 95%. Primary benefits include presurgical implant treatment planning, bone quality and viewing both arches simultaneously.















# METWO NETWO METWO CHOICES

#### CAD/CAM Technology



From the beginning, D4D involved dental professionals in the development of the E4D system. The result is a product that's easy to use, provides a significant return on investment, and empowers you to create the beautiful restorations your patients desire.





#### **Intraoral Cameras**

Over 50% of offices have an intraoral camera because they are lightweight, mobile, and able to fit into tight spaces, like the distal of




















#### Digital Impressions

Digital impressions represent a paradigm shift in how practices take impressions. Digital scans ensure predictable seating and increased patient comfort. These new systems take a digital impression with a device that looks like an intraoral camera, and then send the data directly to the labs.

3shape ►







### lechCe

Computer Solutions & Support







These systems scan the entire mouth and quickly produce excellent diagnostic images allowing patients to better understand the process. Some offices have even replaced their standard full-mouth series with pans and bitewings augmented with PAs.













#### **Digital Sensors**



The benefits and ROI of digital sensors are clear. Sensors eliminate the need for film, chemicals, processor cleaning supplies, repairs, mounts, and duplicating film, and they reduce labor costs.













#### Finished Restoration



New materials, coupled with major advancements in digital technology, now present significant improvements in the final restoration and patient experience. All ceramic restorations like Zirlux Full Contour Zirconia, IPS e.max® lithium disilicate and

Lava™ Ultimate are continuing to take the industry by storm thanks to their high translucency, superior aesthetics, high strength and low wear for the patient.

From the Front Office to the Treatment Room and every touch-point in between, Henry Schein has the solutions you need to connect your practice technologies. The size of your practice, your budget, and your patients' needs are all important to the solutions required to increase workflow and enhance efficiency.

With your success in mind, let us help you determine which products and technologies will advance patient care and your practice.

# BE AMAZED BY

DENTISTS AND PATIENTS AGREE – THE NEW WATERLASE IPLUS IS SIMPLY AMAZING

Top practice management experts are advising dentists that the #1 way to build their practice - and make patients happier – is to expand the treatments they offer and refer less.

WaterLase iPlus is the ideal way to expand the procedures you offer - and we'll teach you what you need to know with a full continuum of hands-on Restorative/Perio/Endo CE for your new iPlus.

- Keep more perio and endo procedures in your practice and refer less!
- Expand the types of procedures you offer
- Cut cavity preps as fast as your high speed
- Work in all four quadrants in a single visit
- Proven method to get referrals from your patients
- Rekindle your passion for dentistry

#### SCHEDULE A LUNCH N' LEARN IN YOUR PRACTICE TODAY!

BIOLASE, WaterLase, IPIus, and Deep Pocket Therapy with New Attachmen are trademarks of BIOLASE, registered in the U.S. and other countries.









#### CUSTOMERS AND CRITICS AGREE: IT IS OUR BEST WATERLASE YET!



"I owned an older WaterLase. I loved it in my practice — but the new WaterLase iPlus is just miles above the older version. The technology is better, the tip selection is better. I saw it as an incredible opportunity to incorporate something the public was interested in."

Michael Seastrom, DDS Tarzana, Calif.



"I am actually seeing more patients in a given hour using the WaterLase iPlus for doing my fillings than I would be if I were using drill, fill and anesthetic. What I am hearing from patients is the procedure they most enjoy in my practice is WaterLase. It is a profound new experience."

**Jay Grossman, DDS**Los Angeles



"The return on investment has been above and beyond our expectations.

But it is an even better experience for our patients."

Christina Do, DDS Costa Mesa, Calif.



"It kind of invigorated me in dentistry other than just drilling and filling, and doing the same old, same old. If I can do it faster and easier and better for the patient and more comfortable, who wouldn't want that for their practice. It's just fun."

**Jose Aunon, DDS** Centreville, Virg.



"WaterLase RFT has revoluntionized our practice of endodontics. For the first time we are within reach of sterilizing an infected root canal system - unheard of in the specialty of endodontics!"

**Justin Kolnick** Endodontist, White Plains, N.Y.



'This not only enhances results in the hands of a periodontist using the WaterLase for regenerative procedures, it is also an alternative treatment for the general dentist who is treating mild to moderate periodontal cases. Patients are also more likely to accept treatment when they hear that it is minimally invasive."

**Mark Schlesinger**Periodontist, New York City





















#### D4D Technologies LLC

#### Scanner and design center

**E4D NEVO** is the first scanner to use E4D's blue laser technology, and the system offers high quality, powder-free image capture, plus exceptional video-rate speed and ease of use. Additionally, blue laser technology provides the system with an improved ability to capture fine details, giving dental practitioners greater opportunity to offer their patients exact and accurate prosthetics. A laptop computer that utilizes Intel's Thunderbolt<sup>™</sup> technology, the E4D NEVO Design Center offers rapid processing and alignment of scans by providing more energy and double the bandwidth of USB 3 connections.

> 877-293-4945 • e4d.com CIRCLE: RS No. 4





#### **Cordless** curing light

The **Demi Ultra LED Ultracapacitor Curing Light** is

powered by a U-40 ultracapacitor that allows the device to fully charge in less than 40 seconds, offering 25 10-second cures without gradually losing charge strength. Additionally, the LED light system is outfitted with Kerr's C.U.R.E. (Curing Uniformity and Reduced Energy) technology, which reportedly offers uniform curing depth at low temperatures, which translates into less heat delivered to the tooth itself.

CIRCLE: RS No. 5







#### GC America

#### **Self-curing** resin cement

**G-CEM LinkAce™** self-adhesive resin cement's chemical initiator system reportedly provides high polymerization in self-cure mode, while proprietary phosphate monomers offer high bond durability to zirconia restorations that increases over time. The resin cement shows low water sorption and is HEMAfree, which is said to offer optimal color stability, plus small homogeneously distributed particles give peace of mind when luting CAD/ CAM and metal-free restorations.

800-323-3386 • gcamerica.com CIRCLE: RS No. 6

SCAN:



#### Isolite Systems

#### **Dental** isolation adapter

The Isovac™ dental isolation adapter is said to be ideal for dental practices that want an enhanced isolation solution. By modifying a standard HVE hose with the adapter any Isolite mouthpiece can be easily attached.

800-560-6066 isolitesystems.com CIRCLE: RS No. 7





#### MOST PRODUCTS. BEST SEARCH.

Find thousands of products at products.dentalproductsreport.com

#### Our advertising policy

DPR makes every effort commensurate with professional editorial and advertising standards to report manufacturer's product news accurately, but cannot assume responsibility for the validity of product claims. It is necessary for the editorial staff to remove itself from policing the content or images used in various ads or marketing campaigns. Any reader with a complaint should contact the manufacturer directly.

#### Our editorial process

The dental profession and the publications that cover it have no shortage of dental professionals ready to share their expertise. DPR sets itself apart with an editorial team comprised of journalists, not dentists. Each month, we reach out to a wide variety of voices to help tell the story of innovation in the dental profession. We don't assume we know all the answers; we are, instead, committed to asking the right questions and delivering unbiased, quality content. None of the articles you read are "paid for," but as a product-centric magazine, working closely with our manufacturing partners is an important part of the process.





## Members get in for free!

The Chicago Dental Society
offers free Midwinter Meeting
registration to member
dentists. Even if you do not live
in the Chicago area, you can
still join as an associate
member. Learn more at

http://on.cds.org/mbrDPR.

\*Does not include course fees or special events tickets.

Come to Chicago for **THREE DAYS OF THE BEST** in lectures, demonstrations, hands-on participation courses and commercials exhibits.

Registration is just around the corner. Avoid lines, guarantee the courses you want and save money by registering early. Registration begins Nov. 1 at http://on.cds.org/2014dpr.

149th midwinter meeting CHICAGO DENTAL SOCIETY The Respected Leader in Scientific Dental Meetings SM february 20 - 22, 2014

### August2013

### **DENTAL PRODUCTS REPORT**











12 Clicks & Picks What real dentists are searching for and savoring at dentalproductsreport.com.

- 16 From the editor
- 18 Readers' letters
- 20 The List The top 5 ways to keep equipment like new.

Inside Look 32 Initial reviews for E4D NEVO

I MADE THAT

I MADE THAT

**DDS** Rescue

**DOUBLE TAKE** 

BENCHMARK

Mr. Thirsty

40 Zirc Company's

Product Solutions

Cements 360

34 Stacy Wyatt on...

36 Kenny Schwing on...

38 3M ESPE's RelyX Luting

Plus Resin Modified

Reviewed by Contemporary

44 Cement your way to

successful care The science behind this

rapidly evolving material

Glass Ionomer Cement

23 Product Watch

product launches and updates

from throughout the industry

Early adopters offer feedback on the intraoral scanner and design center.

Kerr Corp.'s Demi Ultra curing light

51 Clinical 360° practical clinical advice,

54 2013 Best of Class Honorees

research and techniques

Part I looks at four of the 18 products recognized for excellence by The Pride Institute Technology Panel.

64 Get zirconia right KOMET USA LD707 Cut, Finish and Polish Kit

#### TECH BRIEF

66 Spirit 3000 Pelton & Crane

#### 69 Products in Practice

to a specialist.

product impact on the practice's bottom line

It's allowed me to look at the bigger

picture instead of saying you have to go

GROW YOUR PRACTICE WITH LASER DENTISTRY P.70

70 Grow your practice with laser dentistry

Two doctors on how BIOLASE's WaterLase iPlus changed their practice. by Renee Knight

#### **EFFICIENCY**

74 A smooth transition How the Plustek MobileOffice AD450 scanner helped this pediatric dental center go paperless.

#### **5 REASONS TO BUY**

75 eCement from BISCO

#### **5 REASONS TO BUY**

76 i-CAT FLX from Imaging Sciences

#### **5 REASONS TO BUY**

77 PreviDent Booster Plus from Colgate

#### PATIENT PERSPECTIVE

84 Helping patients achieve optimal oral health One patient's take on Oral

BioTech's CariFree.

#### OURMISSION Dental Products Report



provides dentists with comprehensive, accurate and unbiased information across the spectrum of specialties. In consultation with forward-looking clinicians and manufacturers, our staff supports dentists as they apply new products and technologies for excellence in patient care and practice development.



On the cover: Getty Images / Doug Armand

Dental Products Report (Print ISSN# 0011-8737, Digital ISSN# 2150-640X), is published monthly by Advanstar Communications, Inc., 131 West First St., Duluth, MN55802-2065. One-year subscription rates: \$150 in the United States & Possessions; \$170 in Canada and Mexico; all other countries \$275. Single copies (prepaid only) \$24 in the United States; \$35 in Canada and Mexico; all other countries \$35. Include \$6 per copy for U.S. postage and handling. Periodicals postage paid at Duluth, MN55806-8076. Canadian GST number R-124213133RT001, PUBLICATIONS MAIL AGREEMENT NO. 40612608, Return Undeliverable Canadian Addresses to: IMEX Global Solutions, P.O. Box 25542, London, ON N6C 6B2, CANADA. Printed in the U.S.A. Subscription inquiries/address changes: toil-free 888-527-7008, or dial direct 218-740-6477. COLOR Advanstar Communications Inc. Aliquish reserved. No part of this publication may be reproduced or transmitted in any form or by any means, electronic or mechanical including by photocopy, recording, or information storage and retrieval without permission in writing from the publisher. Aliquish reserved. No part of this publication may be reproduced or transmitted in any form or by any means, electronic or mechanical including by photocopy, recording, or information storage and retrieval without permission in writing from the publisher. Althorization to photocopy items for internal/educational or personal use, or the internal/education and presonal use of specific clients is granted by Advanstar Communications Inc. for libraries and other users registered with the Copyright Clearance Center, 222 Rosewood Dr. Danvers, MA 01923, 978-750-8400 fax 978-648-7800 or visit http://www.copyright.com online. For uses beyond those listed above, please direct your written request to Permission Dept. fax 440-756-5255 or email: mcannon@advanstar.com.

Advanstar Communications Inc. provides certain customer contact data (such as customers' names, addresses, phone numbers, and e-mail addresses) to third parties who wish to promote relevant products, services, and other opportunities that may be of interest to you. If you do not want Advanstar Communications Inc. to make your contact information available to third parties for marketing purposes, simply call toll-free 866-529-2922 between the hours of 7:30 a.m. and 5 p.m. CST and a customer service representative will assist you in removing your name from Advanstar's lists.

Outside the U.S., please phone 218-740-6477.

Permit Products Report does not verify any relainer or reference and products and accustomer service representative will assist you in removing your name from Advanstar's lists.

Outside the U.S., please phone 218-740-6477.

Dental Products Report does not verify any claims or other information appearing in any of the advertisements contained in the publication, and cannot take responsibility for any losses or other damages incurred by readers in reliance of such content.

Dental Products Report cannot be held responsible for the safekeeping or return of unsolicited articles, manuscripts, photographs, illustrations, or other materials.

To subscribe, call toll-free 888-527-7008. Outside the U.S. call 218-740-6477.







# NUPRO ® NUPRO® WHITE VARNISH DELIVERS A **NU WORLD OF RAPID FLUORIDE RELEASE** Introducing a uniquely formulated varnish for hypersensitivity relief • Releases more than 7 times the amount of fluoride than Vanish<sup>™</sup> 5% Sodium Fluoride Varnish over a 2-hour period<sup>1</sup> Requires half the wear time compared to competitive varnishes so patients can quickly resume eating and drinking<sup>2</sup> • May be applied to wet tooth surface to save time and effort<sup>1</sup>

- Formulated for no dripping or stringing to reduce potential mess<sup>1</sup>
- Gluten-free for patients with dietary concerns<sup>1</sup>
- Patent-pending design

To request free samples or for more information, call **1.800.989.8826**, email **nuprosamples@dentsply.com**, or visit **www.nuprovarnish.com**.

Reference: 1. Data on file, Dentsply Professional.
2. Compared to competitive varnishes. Date on file.



© 2012 DENTSPLY Professional, York, PA 17404

NUPRO® is a registered trademark of DENTSPLY International and/or its subsidiaries. Vanish™ is a trademark of 3M or 3M ESPE AG.



NUPRO®
Pioneers in Protection™

Interested? Circle Product Card No. 9

MADE IN THE USA



### Activate the Magazine

As the go-to product resource for the dental industry, the team at *Dental Products Report* wants to make it as easy as possible for you to get the information you need about new products.

Here, you'll find the reader service card with numbers that correspond to advertisements. Throughout the issue, you'll also find numbers with each of the products that appear as editorial in this issue of DPR. You'll also find opportunities to go directly to landing pages that allow you to fill in your information to receive new product materials, QR tags that getyou there directly from your phone, and in some cases, text (or SMS) codes that provide yet another way to get the information you want.

We don't expect you to use every method. We just want to make it easy for you to get what you're looking for — on your terms.

#### You Can:

- Fill out the Product Card
- Go Online or Scan
- Text

**Result:** New product information sent directly to you!



### DEXIS

Text "**DEXIS**" to 90947 • www.dexis.com, www.dexisao.com





LeadGen Circle RS No. 95

Text "Gendex" to 90947 • www.gendex.com





LeadGen Circle RS No. 96

Text "Ivoclar" to 90947 • www.3shape.com



### BIOLASE

LeadGen Circle Nos. 3, 62

Text "Biolase" to 90947 • www.biolase.com





LeadGen Circle RS No. 97

Text "Patterson" to 90947 • www.pattersondental.com





LeadGen Circle RS No. 63, 80, 84

Text "Denmat" to 90947 • www.ivoclarvivadent.com

Company Name URL	Page No.	Product Card Circle No.
Align Technology Inc. invisalign.com	57	72
Bien-Air USA bienair.com	22	19
BIOLASE biolase.com	4-5, 50	3, 62
BISCO Inc. bisco.com	25	25
CAO Group preciselasers.com	21	18
Chicago Dental Society cds.org	7	8
Crescent Products crescent products.com	71	82
D.B.I. America Corp. dbidental.com	41	52
D4D Technologies e4d.com	33	44
Dawson Academy (The) thedawsonacademy.com	29	38

Company Name URL	Page No.	Product Card Circle No.
DenMat denmat.com	26A-F, 52, 68, 73	63, 80, 84
Dentimax dentimax.com	59	73
DENTSPLY Midwest professional.dentsply.com	19	16
DENTSPLY Professional professional.dentsply.com	9	9
Diatech diatechusa.com	30	41
Dr. Quicklook Inc. drquicklook.com	37	48
Garrison Dental Solutions Inc. garrisondental.com	. 14	11
GC America Inc. gcamerica.com	13	10
Glidewell Dental Laboratories glidewelldental.com	15	12
Great Lakes Orthodontics Ltd greatlakesortho.com	l. 55	65
Hayes Handpiece Company hayeshandpiece.com	63	76
Henry Schein Inc. henryscheindental.com	CV2-03, 42-43	2,53
Hu-Friedy Mfg Co Inc. hu-friedy.com	16	13
Internet Brands Inc. theonlinepractice.com	67	79

Company Name URL	Page No.	Product Card Circle No.
KaVo America kavousa.com	CV3	90
Kerr Corp./Div. of Sybron Dental kerrlab.com	35	46
KOMET USA kometusa.com	CV4	91
MacPractice Inc. macpractice.com	47	61
Northeast Dental Laboratory neddentallab.com	72	83
Orascoptic orascoptic.com	39	50
Reliable Arts Dental Lab reliablearts.com	18	15
Scheduling Institute freeptseries.com	F1, F2	1
Solmetex solmetex.com	62	75
Splintek sleepright.com	53	64
Sunstar Americas Inc. gumbrand.com	20	17
Supermax Healthcare Inc. aureliagloves.com	61	74
Vatech America vatechamerica.com	17	14
Vident vident.com	31	42



### dentalproductsreport

#### MOST PRODUCTS, BEST SEARCH.

Find thousands of products and all of the following web-exclusive content on our website.





of your consultant You hired a consultant to help you grow your practice, but you just aren't seeing the results. We tell you what you can do to turn it around.

#### Improve your cure

In this three-part webinar series, "Improve Your Curing Technique for Optimal Composite Restorations," Dr. John Flucke explains the science of curing, offers tips for better cures and describes the benefits of Kerr Corp.'s Demi Ultra Curing Light System.

#### A closer look at BISCO's TheraCal LC

Drs. John Flucke and Lou Graham tell you everything you need to know about this liner in this episode of "Product Review with John and Lou: Tips, Tricks and Truth.'

#### Join our Google Hangout with Dr. Juan-Carlos Quintero!

Dr. Quintero will be on hand to discuss his upcoming involvement at the International Congress on 3D Dental Imaging and how dental imaging relates to orthodontics. It all happens at 4:30 p.m. central on Aug. 27.

#### Clicks & Picks What real dentists were searching and savoring @ DENTALPRODUCTSREPORT.COM.

#### 5 MOST-VIEWED PRODUCTS

- 01 Nexus RMGI 📦 Kerr Corp.
- 02 Scotchbond Universal Adhesive
- 03 Sof-Lex Spiral Wheels 3M ESPE
- 04 Onset Onpharma
- 05 The Wand STA Aseptico

#### **5 MOST-READ ARTICLES ONLINE**

- 01 iRefer gives dentists an easy-to-use, cloud-based patient referral solution [VIDEO] by Michael Quirk
- 02 Florida man claims throat slit during wisdom teeth surgery [VIDEO] by Michael Quirk
- 03 Tips to maximize each patient visit and see higher returns [VIDEO] Compiled by Greta Lieske
- 104 How to complete a posterior restoration with Nexus RMGI [VIDEO] by DPR Editorial Team
- 05 How to grow your practice under the new health care plan

Compiled by Greta Lieske



#### E-NEWSLETTERS

Make your inbox happy! Register for DPR's e-newsletter and never miss a web exclusive article or video. Go to dentalproductsreport.com/subscribe.



#### **MUST-WATCH VIDEOS**

Check out exclusive webinars, how-to videos, interviews and more all at dentalproductsreport.com.



### **G-CEM LinkAce**<sup>™</sup>

SELE-ADMEGNE DESINI CEMENT



# 

† Not registered trademark of GC America Inc. GCC Internal data on file



### TOUCH of GENIUS

- Optimal Self-cure Mode: Innovative initiator system (chemical)
- High Bond Durability to Zirconia in ONE Step: Proprietary phosphate monomers
- Exceptional Color Stability: Very low water sorption and HEMA-free
- Unsurpassed Wear Resistance: Small homogenously distributed particles
- Easy Excess Cement Removal: Only 1-2 second tack cure

A Winning Hand for all Indirect Restorations



Interested? Circle Product Card No. 10

### **ELIMINATE RING** "SPRING-OFF"

#### The All-New

Composi-Tight3D XR. \*\*

Sectional Matrix System

The ring (3D XR) adapts to all teeth perfectly, seals the gingival margin way better than any other ring and doesn't spring-off. The ring is AWESOME and has made me more confident and less stressed-out with my Class II composites. GREAT PRODUCT!

> P.S. It has cut about 10-20 minutes off appointment times.

> > Neil Olson, DDS Superior, Wisconsin





XR = Xtra Retention, Even on...

- Short Teeth
- Distal of Canine
- Difficult Dentition

Even works on top of a dental dam clamp!



Courtesy of Dr. Wolfgang Boe Euskirchen, Germany

Call **888-437-0032** to Order your **3D XR Kit** Today or Visit class2success.com for more information.



one 616.842.2244 • Fax 616.842.2430 Toll-free 888.437.0032 • gds@garrisondental.com www.garrisondental.com

Putting ideas into practice. Interested? Circle Product Card No. 11





AD DPR 13

#### **DENTALPRODUCTSR**

641 Lexington Avenue, 8th Floor, New York, NY 10022 212-951-6600 | Fax: 773-847-6486 | dpr@advanstar.com

dentalproductsreport.com

#### **EDITORIAL OFFICES**

Executive Vice President Georgiann DeCenzo Vice President/General Manager John Schwartz Director of Content Thais Carter

Executive Editor Stan Goff

Senior Editors Renee Knight, Ryan Hamm

Content Specialist - Database Michael Quirk

E-media Director Steve Diogo

Content Specialist - Marketing Greta Lieske

Technology Editor Dr. John Flucke

Art Directors Steph Johnson-Bentz, Kristen Morabito

Production Director Jesse Singer

Audience Development Manager Kristina Bildeaux, 507-895-6758

List Sales Carissa J. Simmerman

Permissions/Licensing Maureen Cannon, 440-891-2742

#### **ADVERTISING SALES**

Midwest Keith Easty, 218-740-6511 Fax: 218-740-6433, keasty@advanstar.com

East Coast Derek Hamilton, 610-449-1056 Fax: 610-449-1056, dhamilton@advanstar.com

West Coast Jasmina Elmasri, 310-400-4938 jelmasri@advanstar.com

Sales Support Coordinator Kathy Dieringer, 224-764-2170 kdieringer@advanstar.com

Classifieds/Display Linda Barrier, 800-225-4569 ext. 2701 Fax: 440-756-5271, lbarrier@advanstar.com

Classifieds/Display Bill Smith, 800-225-4569 ext. 2608 Fax: 440-756-5271, bsmith@advanstar.com

#### **EXECUTIVE OFFICERS**

Chief Executive Officer Joe Loggia

Chief Executive Officer Fashion Group, Executive Vice-President Tom Florio

Executive Vice-President, Chief Administrative Officer & Chief Financial Officer Tom Ehardt

Executive Vice-President Georgiann DeCenzo

Executive Vice-President Chris DeMoulin

Executive Vice-President Ron Wall

Executive Vice-President, Business Systems Rebecca Evangelou

Sr Vice-President Tracy Harris

Vice-President, Media Operations Francis Heid

Vice-President, Legal Michael Bernstein

Vice-President, Electronic Information Technology J Vaughn

#### **SERVICES**


U.S. and Canadian subscribers: 888-527-7008 All others, please call: 218-740-9477

**New Products and Meeting Information** e-mail to: dentalproducts@advanstar.com

Custom Reprints: 877-652-5295 ext. 121/ bkolb@wrightsmedia.com Outside US, UK, direct dial: 281-419-5725. Ext. 121

Back Issues: Call 800-598-6008 for rates.

Mailing Lists: Call Carissa J. Simmerman 440-891-2655









### Custom healing components can significantly improve gingival esthetic contours



\$695\*

Single Tooth Replacement (Case as shown: \$794\*)

System includes: implant, drills, custom healing abutment, custom temporary abutment with BioTemps® Provisional, custom impression coping, and prescription for final custom abutment and ceramic crown (delivered separately).



All Inclusive implants, abutments and components are manufactured in our Irvine, Calif., facility.

\*Price does not include shipping or applicable taxes. #Not a trademark of Glidewell Laboratories.

For more information

800-471-9758

www.inclusivedental.com

### **İNCLUSİVE®**

TOOTH REPLACEMENT SYSTEM



The patient presented with a fractured root on tooth #9. The patient wore a flipper, which served as a transitional appliance throughout the healing phase.



After extracting the tooth and placing an Inclusive® Tapered Implant, a custom healing abutment was delivered, allowing for immediate training of the gingiva.



Following four months of integration, the soft tissue had healed nicely around the custom healing abutment, exhibiting optimal margins and gingival contours. The crown on tooth #8 was removed



Removal of the custom healing abut ment revealed beautifully contoured tissue, sculpted throughout the healing phase to accommodate the final restoration.



The final Inclusive Zirconia Custom Abutment was delivered with ease and adhered nicely to the controlled tissue contours and margins established during the healing phase.



The optimal esthetics, margins and emergence profile of the final IPS e.max\* restoration was set up by the patient-specific contours of the custom healing abutment

Clinical dentistry by Timothy F. Kosinski, DDS, MAGD

The Inclusive Tooth Replacement System is a convenient and effective method of promoting and preserving the ideal tissue contours throughout the implant treatment process. It includes treatment options for these clinical situations:

- Immediate loading with custom temporary abutment and BioTemps® Provisional
- Single-stage implant placement with custom healing abutment



Premium Products - Outstanding Value



### Taking the next step...



from the

In the fall of 2005, I was very stressed out. Seven months out of journalism school and six months into my marriage, I was unemployed and very, very stressed out. I was applying to every media job I could find in Chicagoland and when I finally got a call back from a company called Advanstar for an associate editor position, I was thrilled.

That phone call took me from freelance work to real journalism, from consumer publishing to trade magazines, and marked my introduction to the dental profession.

This is a very difficult column to write because, while I'm not leaving Dental Products Report, in my new role as Director of Business Development, I'll be stepping back from the day-to-day content responsibilities that have been my world for the last eight years. I've jokingly shared with the editorial team here that I'll still be opinionated about everything, I just won't be the boss anymore.

Working on behalf of this audience and this industry has been a true pleasure and privilege. And, while I may not be in front of you via this column on a month-to-month basis, I am hopeful that my new position will allow me to advocate for your information needs in different, but still meaningful, ways.

Ó

#### Leaving you in the best hands

I can't conclude my final column without taking a moment to brag on what I truly believe to be the best editorial team covering the dental profession.

With a media landscape that is constantly changing and a profession that is seeing hundreds of innovative new products each year, this group is uniquely skilled at the reporting, the storytelling and the creativity necessary to bridge those developments.

They will, no doubt, continue the tradition of excellence that has made DPR the go-to product publication for the last 45 years. •

Subscribe to Advanstar Dental Media eNewsletters  $at\,dental products report.com/subscribe.\\$ 



#### Learn more at Hu-Friedy.com

Call 1-800-Hu-Friedy or contact your authorized Hu-Friedy representative for more information.

### PRACTICE MORE

Hu-Friedy's Instrument Management System (IMS) is designed to keep your instruments organized and intact from cleaning to chairside, saving you 5 to 10 minutes per procedure so

YOU CAN PRACTICE MORE:

- ...Chairside Efficiency
- ...Cost-Savings
- ...Revenue **Generating Activities**
- ...Organization & Productivity
- ...Safety Protocols

How the best perform



Interested? Circle Product Card No. 13



What if your Low Dose X-ray gave you High Quality Images?

The New Digital Environment!

### Real Low Dose X-ray

comes with the Perfect Images





#### Always, Affordable.

Always Reliable.

### Compare & Save!

PFM (Base Metal)	\$49
IPS e.max Veneer	\$69
IPS e.max Crown	<b>\$79</b>
Zirconia Crown	<b>\$79</b>
Porcelain to Captek Crown	<b>\$109</b>
Flexible Partial Denture	<b>\$129</b>
Value Denture	\$129
Deluxe Denture	<b>\$169</b>
Combo Partial: CHROME WITH CLEAR CLASP	\$159
ZirluxFC: 100% PURE ZIRCONIA	\$79





Discover the Reliable Arts advantage & give your practice a competitive edge today!

877-392-5755

www.reliablearts.com

#### Interested? Circle Product Card No. 15

### Readers' RESPOND

We always welcome your FEEDBACK, letting us know what we're doing well and how we can improve.



# Like, Share, Comment

How DPR Facebook fans have engaged in the last 30 days...

#### Bring those patients back

We posted 9 easy tips to grow your dental practice and included a video series of tips. The post is designed to keep bringing patients back and to help you grow your dental practice.

"Right diagnosis and solutions , very good article."

JAN IBRAHIM



### ACCOUNT AT THE IDENTA OFFICE

#### Dental accident makes big news

When a Florida man claimed his throat was slit during wisdom teeth surgery, his story spread rapidly. Find out what happened after the patient sought redress for his injury.

"That's pretty much a non case...I'm not convinced his pain wasn't just from the extractions."

DAVID GIBBONS

#### How-Tos are always a hit

Technique articles and videos are always popular with our readers and viewers. This post features step-by-step instructions on how to use Ultradent Products' V4 ClearMetal Matrix System to get smooth, natural contours in Class II and larger restorations.

"We use this in our office....great results..."

BILLIE JO JAROS-TRAHAN



**Your turn:** Don't just be a Facebook troll! Engage with us at facebook.com/dentalproductsreport.

#### Tell us what you think

Whether it's about a featured product or an article you loved (or didn't love)—write us! E-mail **sgoff@advanstar.com**.



**NEW Midwest<sup>®</sup> Automate<sup>™</sup> automated handpiece maintenance** system enhances efficiency and complements the way you work by:

- Effectively removing debris to promote lasting handpiece turbine life
- Reducing downtime to keep your staff moving
- Creating less mess than traditional handpiece maintenance for quick cleanup
- Offering unparalleled protection with a 3-year warranty

For more information or to request a free demo, call 1.800.989.8825 or visit www.professional.dentsply.com.



**MIDWEST®**  $\mathsf{A}\mathsf{U}\mathsf{T}\mathsf{O}\mathsf{M}\mathsf{A}\mathsf{T}\mathsf{E}^{\scriptscriptstyle{\mathsf{T}}}$ 



© 2013 DENTSPLY Professional, Des Plaines, IL 60018

MIDWEST® is a registered trademark, and REACHING HIGHER, TOGETHER™ and Automate™ are trademarks of DENTSPLY International and/or its subsidiaries. MID21-0513-1

REACHING HIGHER, TOGETHER™

### for team development and practice success

Next month:
Top 3 Ways You Might
Offend Your Patients



### Top 5 ways to keep equipment like New>>

Be smart about sterilization.

There's no quicker way to erode a good handpiece than improper sterilization. Get the right equipment, have the proper maintenance protocol in place — and FOLLOW it!

Know what "optimal" performance looks like.

This is what sales reps are for after the sale is complete! Lean on their knowledge to help you not just "hear" but "feel" what a proper functioning handpiece should be. This will help you notice when things are "off"—and ensures that equipment gets serviced quickly.

Have a proper maintenance partner on speed dial.

You are not the expert! When something goes wrong, don't make it an in-practice DIY project — call a professional.

Follow the manufacturer's instructions.

No one is better suited to offer advice on proper use and care than the people behind the product. If you don't take the tip, don't be surprised by equipment failure.

Invest in quality products.

Good construction matters. The right materials and quality construction can make a huge difference in the life of your handpiece.



Interested? Circle Product Card No. 17

# What's a laser doing with an iPod touch?

Plenty.

It cuts. Whitens. Manages pain. FaceTimes and more.



Perfectly paired:<sup>™</sup>
The Precise® SHP
Diode Laser and
iPod touch.®

- The most sophisticated technology for all your laser procedures.
- Watch training videos and demos.
- Get live support via FaceTime.®
- Stay current with unlimited updates.
- Learn more at preciselasers.com
- Call 800-645-6594 for your local Schein representative.







August 15<sup>th</sup>-17<sup>th</sup>, 2013 BOOTH # 1735



# THE WORLD'S SHORTEST ELECTRIC HANDPIECE SYSTEM IS NOW AT THE LOWEST PRICE







2012

#### MCX LEST OF THE GREATS

The MCX with adjustable LED light is the smallest and lightest brushless micromotor ever designed by Bien-Air. Use it with the new Bien-Air Micro-Series instruments for a micromotor/instrument assembly that's even smaller than a turbine, guaranteeing unbeatable performance. With the MCX and Micro-Series you benefit from unprecedented grip and balance, guaranteeing more precise control and less fatigue at the end of the day. Why go without?

MCX micromotor and Micro-Series contra-angle 40% more compact and 33% lighter than MX micromotor and Classic contra-angle

MX micromotor and classic contra-angle

Interested? Circle Product Card No. 19





Ó



Orbit for Kids is available in 14-tab pocket or purse-sized envelopes, as well as multi-pack bags containing 10 six-tab micropacks.

#### Sugar-free gum recognized for oral care benefits

Orbit for Kids chewing gum offers a fun, easy way to protect children's' teeth between checkups. The sugar-free chewing gum was created to reportedly satisfy a young ster's sweet tooth while also keeping gums healthy between dental visits. The gum, which comes in kid-friendly Original Bubble Gum and Strawberry Banana flavors, has been awarded the American Dental Association's Seal of Acceptance.

#### **Wrigley Dental Care**

wrigleydentalcare.com Circle RS NO. 20



#### MORE GREAT PRODUCTS YOU WON'T WANT TO MISS...



#### **Inside Look**

#### **INITIAL REVIEWS**

Early adopters offer feedback on the E4D NEVO intraoral scanner and design center.



#### **ISOLATION**

CPS presents its review on Zirc Company's Mr. Thirsty isolation system.



#### **CEMENT CHOICES**

See key offerings from 8 manufacturers.





#### **Curing light**

#### Fun curing light colors

Now available in fun blue and pink colors, the **Bluephase Style** is a lightweight and ergonomic battery-operated LED curing light that reportedly reduces strain and exertion during curing. Offering a light intensity of 1,100mW/cm² ( $\pm$ 10%), the curing light's design allows users to hold it like a pistol or a pen, while the specially designed light probe reportedly increases accessibility to posterior teeth. Also, the Bluephase Style uses an inductive charging system, eliminating the need for battery contacts.

#### Ivoclar Vivadent Inc.

800-533-6825 ivoclarvivadent.com CIRCLE RS NO. 21





#### **Dental chairs**

#### Comfortable patient seating

The **NuSimplicity™** patient chair reportedly offers dental professionals mobility and maneuverability, while also keeping patients relaxed and calm with its comfortable design. A narrow and tapered backrest allows the patient to recline at the operator's knee-level, reducing reaching and twisting and providing optimal access to the oral cavity. Additionally, the chair's base plate design permits operator stools to be placed closer to the patient. Also, dual touch pads located on the upper backrest allow operators to easily adjust patient posture without the need to stretch or reach for controls.

#### **DentalEZ**

866-DTE-INFO dentalez.com CIRCLE RS NO. 22





#### **Dental app**

#### Cloud-based patient referral solution

An easy-to-use, cloud-based, interactive platform, **iRefer** patient referral app streamlines interaction between referring dentists and specialists. Reportedly, iRefer provides dentists with a cost-effective method of communicating with referring practices and tracking patient care, plus offers a way to back up data for patient information. Additionally, free with iRefer subscriptions is iMarket-place, CloudDDS's online dental supply outlet. iMarketplace is said to offer high-quality, brand name dental supplies at significant savings over standard market prices.

#### **CloudDDS**

901-347-3104 clouddds.com CIRCLE RS NO. 23





#### Sectional matrices

#### Thin, non-stick sectional matrices

Palodent® EZ Coat Matrices have a micro-thin, non-stick finish that offers easier removal. Additionally, greater matrix curvature aids in improving the anatomical accuracy of restorations and avoiding interference with the ring during placement. Introductory kits are available containing 100 matrices, 75 wedges, 30 wedgeguards, as well as one universal ring, narrow ring, forceps and pin tweezers.

DENTSPLY Caulk 800-532-2855 palodentplus.com CIRCLE RS NO. 24





Your One Kit For Lithium Disilicate (e.g. IPS e.max<sup>®</sup>\*) Restorations

**CEMENT** is a resin cementation system designed to strengthen and simplify the placement of lithium disilicate.

Buy a kit and get a FREE REFILL SYRINGE



1-800-BIS-DENT

Offer expires 9/15/2013. Promo Code: 08A13. U.S. customers only. Discounts cannot be combined with any other offer.

Rx Only

BISCO www.bisco.com

\* IPS e.max is a registered trademark of IVOCLAR VIVADENT, Inc. eCEMENT is a trademark of BISCO, Inc.

MC-10132EC

Interested? Circle Product Card No. 25



The system's compact V4
Wedge™ facilitates matrix
adaptation and retention, plus
provides a tight seal on the matrix
at the gingival margin.

#### Matrix system

#### Capable of creating natural contours

The **Triodent V4 ClearMetal Matrix System** features the ClearMetal Matrix,  $^{\text{TM}}$  a transparent matrix that offers the benefits of metal malleability. Hundreds of resin-filled "micro-windows" permit light to pass through the stainless steel matrix, allowing for the lateral, interproximal and occlusal initiation of imprint-free composite curing in Class II restorations. The durable and easy-to-clean V4 Ring  $^{\text{TM}}$  comes in molar and premolar sizes, and is said to offer optimal grip over the full range of embrasure Class II cavity sizes and shapes, as well as severely compromised teeth.

#### **Ultradent Products Inc.**

888-230-1420 ultradent.com CIRCLE RS NO. 26





**Dental app** 

### Streamline patient registration

A new universal version of

MacPractice Clipboard is available for the iPad and iPad Mini. Using the app, users can print straight from their iPads, plus Clipboard now allows offices to offer multiple consent forms for patient review and signature. The app reportedly leverages the ease of use in Apple iPad and iPad mini by reducing the use of paper and the input of redundant data. Designed to streamline patient registration, MacPractice Clipboard removes the need for patients to provide identical information multiple times.



402-420-2430 macpractice.com CIRCLE RS NO. 27





#### Delivery system

#### Eliminates unnecessary movements

The new A-dec 400 is a combined delivery system and dental chair designed to complement other A-dec product lines, such as A-dec 500 and A-dec 300. Offering an ambidextrous configuration to accommodate doctor preferences, the A-dec 400's Radius delivery and support modules smoothly and quickly rotate around the chair for maximum compatibility. The A-dec 400 features front and back mounting locations for the delivery system and side-support modules, plus doctors may Radius-mount a light, control, cuspidor, assistant's arm, and monitor. Apart from the mounting locations, doctors can pick from three A-dec dental lights and factory-installed ancillaries that can be pre-integrated into the delivery system and pre-wired for the touchpad controls.

#### A-dec

800-547-1883 us.a-dec.com CIRCLE RS NO. 28





#### Fluoride disks

#### Easily inserted in formerly inaccessible areas

Phocal fluoride disks are thin, round and can be effortlessly inserted between a patient's teeth to deliver a concentrated dose to formerly inaccessible areas. The Phocal disks are available in two forms. Phocal Apf disks, which contain 0.103mg of sodium fluoride and .009mg of hydrogen fluoride, are said to induce a low pH environment that etches and cleans tooth surfaces, while also facilitating deep penetration of fluoride and stimulating remineralization. Phocal pHn disks, which contain 0.122mg of sodium fluoride, are reportedly less acidic, making them well suited for ceramic crowns and tooth-colored restorations because they won't etch ceramic, but still induce fluoridation and remineralization.

#### Colldent

888-746-2253 phocaltherapy.com CIRCLE RS NO. 29





#### **Dental app**


#### Facebow app for routine or complex cases

Available in the Android Market, the Virtual Facebow app reportedly provides a simple, effective and affordable method of aiding in diagnosis and treatment planning. Designed by Dr. Les Kalman, the app serves as an esthetic tooth guide before treatment, plus acts as an educational guide for dental students or patients undergoing treatment. The app allows users to position the upper maxillary cast in an accurate spatial relationship relative to anatomical reference points, establishes the lower mandibular cast to the upper with an accurate occlusion, and reinforces the anatomical bearing of tooth, arch and cast positions.

#### **Virtual Facebow**

facebook.com/VirtualFacebow CIRCLE RS NO. 30





#### Casebook

#### IPS e.max casebook for dental waiting rooms

Said to be ideal for waiting rooms, this new **IPS e.max casebook** offers high quality before and after images from patients who have undergone treatment with the IPS e.max system. Reportedly designed to be simple and versatile, the IPS e.max system offers durable materials for PRESS and CAD/CAM techniques. Individual products in the popular system include IPS e.max Press, IPS e.max ZirPress, IPS e.max CAD, IPS e.max Ceram, and more.

#### Ivoclar Vivadent Inc.

800-533-6825 ivoclarvivadent.com CIRCLE RS NO. 32





#### Mobile app

#### Versatile, solutionbased mobile app

Designed to enhance patient care, grow dental businesses and streamline office protocol, this **mobile app** offers a diagnostic and solution-based approach to streamlining collections, scheduling and more. The app reportedly offers a diagnostic and solution-based approach, focusing on solving the problems dental practitioners face everyday. Additionally, the app is said to bring in money 24/7, increase patient retention, help optimize scheduling for monetization, and more.

#### **Dental Anywhere**

866-767-4582 dentalanywhere.com CIRCLE RS NO. 31





#### Cartridges

#### Easy installation of cartridges

Created to replace the Plug & Press® System of foil bags, the new **Jumbo Cartridge** is said to offer easier installation of cartridges to automixers at a high safety standard, plus more efficient dynamic mixers. Additionally, material properties are retained without changes to formulations, plus the Jumbo Cartridges can be uses with all commonly available delivery systems.

#### Kettenbach LP

877-532-2123 kettenbach.com CIRCLE RS NO. 33





#### Millable blocks

#### Chairside millable blocks improve anterior esthetics

CEREC C In Blocs are said to eliminate CAD/CAM limitations caused by the interaction between the translucent incisal area in the visible anterior tooth region and chromatic dentin. The blocks consist of an inner core of highly chromatic dentin-like ceramic encased in a translucent ceramic layer that looks like natural enamel. While the cores are modeled after the dentin in natural teeth, the tooth's outer shape is created using the CEREC software's patented Biogeneric process, said to ensure an optimal anatomical fit. Extra software algorithims precisely position the restoration in the block, reportedly ensuring the exact, user-selected tooth color and that an esthetically pleasing, lifelike restoration is achieved.

#### Sirona Dental Inc.

800-873-7683 cereconline.com CIRCLE RS NO. 34





#### Patient packs

#### Zipper bags for patient giveaways

Printed with a healthy smile design, **SmileGoods® Smile Patient Paks™** are empty, 4½" by 10" vinyl zipper bags dentists may use to fill with patient giveaways. The bags come in 72 per case with three assorted zipper colors.

#### **Practicon**

800-959-9505 practicon.com CIRCLE RS NO. 35





#### **Endodontics**

#### Efficient, precise endodontics

**TrueCal** is now part of the company's line of endodontic products for general dentists and endodontic specialists. A 35% calcium hydroxide paste, it offers a 12.5pH and is reportedly well suited for intermediate inter-appointment canal treatments, plus acts as an antimicrobial agent for apexification procedures. It is syringe-delivered with an Endo Flex Tip de signed for efficient and accurate placement.

#### Clinician's Choice

800-265-3444 clinicianschoice.com CIRCLE RS NO. 36





#### **Pouches**

#### Pouches feature closure validators

The new **PeelVue+ TEAL** pouch size is well suited for steri-mats, stericages and five instrument cassettes. The 7 1/8" x 13 13/16" pouches feature external and internal chemical indicators, plus they are said to be the only products of their kind that guide the user to the proper close with 'Closure Validators.' Like other PeelVue pouches, this new addition fulfills the CDC's guidelines for disinfection and sterilization in health care facilities.

#### **DUX Dental**

800-833-8267 duxdental.com CIRCLE RS NO. 37



### If you can't treat these problems confidently and predictably...

























### you really need to make an appointment to come see us.

For over 30 years we have taught dentists how to practice predictably and confidently. The Dawson Principles will teach you how to provide functional esthetics and optimum patient care, every time.

Take the first step in your journey by joining us at our first seminar based on one of the best-selling books in dentistry:

#### **Functional Occlusion -**From TMJ to Smile Design

with Dr. Peter Dawson and Dr. John Cranham







Get more information and download free articles at www.TheDawsonAcademy.com/Transformations 1.800.952.2178





#### Sharps disposal

#### Dispose of sharps safely and easily

Described as a convenient way to dispose of syringes, anesthetic carpules, burs, and more, **Sharps Down Under** is said to provide a safe and easy way to keep dental operatories and labs safe and clutter-free. Installation is said to be easy; just drill a one-inch hole into a countertop, mount the included U-shaped bracket to the bottom side of the counter and slide in the sharps container. The containers are six inches tall with a 3.25-inch circular opening at the top.

#### KISCO Dental 800-325-8649 kiscodental.com CIRCLE RS NO. 39





#### Ultrasonic insert

#### Greater access, less hand fatigue

Said to be well suited for removing light to medium debris, the **Big Easy** ultrasonic insert is currently available in a 30kHz, thin-tip style. A thinner profile reportedly allows greater access to subgingival pockets and tight interproximal areas, while the medical grade silicone grip's wide diameter decreases hand fatigue. Also, the tips are compatible with most magnetorestrictive handpieces.

#### **Premier Dental**

888-670-6100 premusa.com CIRCLE RS NO. 40







### THE GOLD STANDARD IN DIAMONDS.

**VISIT US AT THESE UPCOMING SHOWS:** 

- CDA, SAN FRANCISCO, AUG 15-17, BOOTH 1527
- ADA ANNUAL SESSION, NEW ORLEANS, OCT 31-NOV 2, BOOTH 523
- GREATER NEW YORK DENTAL MEETING, NEW YORK CITY, DEC 1-4, BOOTHS 3203 & 1415


Call 800.222.1851 or visit DiatechUSA.com.

THE PERFECT BALANCE OF SERVICE, QUALITY AND VALUE.

Interested? Circle Product Card No. 41

### At last: An easy way to track tooth whitening!

VITA Bleachedguide 3D-MASTER® – professional and easy.



VITA shade, VITA made.



The VITA Bleachedguide 3D-MASTER is ideal for patient tooth whitening assessment and treatment planning. It's as simple as selecting the starting shade and measuring progress during the whitening regimen, whether bleaching is done in-office or at home. And once complete, the VITA Bleachedguide is a

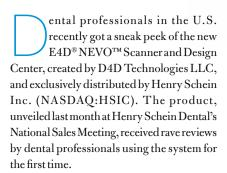
handy tool to help measure and maintain patient whitening at the optimal level. In addition, the 29 shade levels defined by the American Dental Association (ADA) are integrated in the VITA Bleachedguide 3D-MASTER, assuring a structured, repeatable protocol for all of your patients.



# Initial reviews for E4D® NEVO

Early adopters offer feedback on the intraoral scanner and design center.

SUBMITTED PRESS RELEASE



Gary Kaye, DDS, FAGD, founder and principal dentist of New York City-based Kaye Dentistry, recently hosted a hands-on demonstration of NEVO for leading dental professionals.

"The technology that E4D has developed, particularly the scanner, is just incredible," Dr. Kaye said. "Scanning inside the mouth with most systems is very difficult to do. With NEVO, one of my associates used the new wand, and after just a few minutes was immediately getting outstanding and accurate results."

That new associate, Sarah Jafari-Namin, DMD, MS, Prosthodontics, offered the following assessment:

"The system was very easy to use," Dr. Jafari-Namin said. "The handpiece is much lighter than before, which made it easier for

the patient and me, and the speed of the NEVO E4D system is outstanding."

"The early reviews of E4D NEVO are terrific, and we at Henry Schein Dental are very proud to be exclusively offering this new solution to our customers," said Tim Sullivan, President, Henry Schein North America Dental Group. "The introduction of E4D NEVO requires the support of a knowledgeable team working together to ensure that dental teams across the United States see and understand the product's considerable benefits to patients. We look forward to bringing E4D NEVO into our customers' practices."

Among the other professionals who enjoyed a sneak preview were: Dr. Bryan Couch, DDS, from Complete Smiles Dentistry, Texas; Dr. Curtis Jansen, DDS, from CEJ Dentistry, Calif.; Dr. Alex Schaap, DDS, from Kaye Dentistry, N.Y.; and Dr. Edmond Suh, DDS, from Supremia Dentistry, N.C.

"How can dentists treat their patients better? Well, this is one CAD/CAM technology that they should be looking at," Dr. Couch said.

The new NEVO system is "very fast, very forgiving, and the erase feature is over the top," Dr. Jansen said.

"As the technology advances, I think it's a winner," Dr. Schaap said.

#### For the full description of E4D NEVO, see page 6.

The NEVO Scanner technology is based upon years of experience with powder-free image capture in the intraoral environment and is the first scanner to use E4D's patent-pending blue laser technology, which provides exceptional quality of data capture, video-rate speed and ease of use.

"For years the industry has been on the precipice of fully embracing digital chairside dentistry," said Dr. Suh. "NEVO should give those who have been tentative the ability and confidence to now jump."

"We are very pleased to hear positive reviews from experienced, highly regarded dental professionals who recognize the critical importance of CAD/CAM technology for both the practitioner and patient," said Gary Severance, DDS, Chief Marketing Officer, D4D Technologies. "With NEVO, practitioners can be confident that they are providing the highest quality patient care with exceptional patient comfort. We are delighted to hear our first NEVO users confirming these qualities."

For additional information about the E4D NEVO Scanner and Design Center, please visit E4D.com or henryscheindental.com. •

CALL: 877-293-4945 CLICK: e4d.com CIRCLE: RS NO. 43 SCAN:





Easy to use
The lightweight handpiece makes the process easier for both the dental professional and the patient.

# SEE DENTISTRY IN A WHOLE NEW LIGHT.



The Natural Evolution of Digital Dentistry







#### Introducing the Nevo CAD CAM Restorative System.

Remarkable speed and accuracy. Incredibly intuitive design. On-site milling and of course, it's powder-free. You gain complete control over the restorative process and an outstanding patient experience.

To Schedule a personal demonstration, contact your Henry Schein representative or call 800-645-6594 + Press 1



#### **IMADETHAT:**

# Demi Ultra

An interview with Stacy Wyatt, product manager for Kerr's new Demi Ultra curing light.

Compiled by RENEE KNIGHT



STACY WYATT
PRODUCT MANAGER

curing light should be ready to go when you need it, even if you forgot to charge the battery the night before. You need your curing light to work while the patient is in the chair, and with the new cordless curing lights that run on batteries, that kind of availability can be a challenge.

That's the problem the team at Kerr set out to solve five years ago when they began the development process for the new Demi Ultra curing light. They wanted to design a curing light that is available at all times, and that's what they've achieved with the Demi Ultra.

Here, Product Manager Stacy Wyatt gives us a look behind the scenes at how this product was developed and what it means for your practice.

**Q:** How does the Demi Ultra address the charging issue that tends to be a problem with cordless curing lights?

A: Instead of using batteries, we used a U-40 Ultracapacitor. There have been advancements in this technology
that allow it to store more energy, and those advancements have made it possible to fit it in a hand held device.
With this technology, the Demi Ultra re-energizes in less
than 40 seconds, which takes that variability out of the
equation, the charging aspect of a battery. The Ultracapacitor has a super long life and lasts eight times longer
than a battery. It will last for the life of a light, and you don't
have to worry about batteries or needing to charge it for long
periods of time. But if you do leave it on the charger it won't
shorten the lifespan like with other curing lights. Dentists
don't have to be concerned at all about how they're using it.

Q: What features are you most proud of?

A: I would have to say the C.U.R.E. technology. It reduces the energy required to create the same output. The Demi Ultra has the same performance as the Demi Plus as far as wavelength and output, yet the Demi Ultra uses half the energy to do it. That's the cool thing about it. It can achieve the same uniform depth of cure. The Demi Ultra cures two mm in five seconds, but it does so much more efficiently. That's what I'm most

proud of. It cures quickly and well but does it more responsibly. Many curing lights have LEDs in the handpiece that generate light that travels down a glass light guide. That's not efficient, and you lose 50 percent of the output. So we moved the LEDs to the tip to avoid all that waste. That's how we can create the same output with half the energy, and that means less heat for the patient. One thing a glass light guide does is it blends light, so you do lose that effect a little when you put the LEDs in the tip. We've added a Total Internal Reflector (TIR) lens. It's like a prism and blends the light at the tip so that when it comes out, it comes out as a more uniform beam, so you're getting a uniform cure with less heat.

**Q:** What were some of the biggest challenges you faced in developing the Demi Ultra?

A: One is the fact that ultracapacitors don't store as much energy as a battery. So with a battery light you can get 60 minutes of run time or more and with an ultracapacitor you're getting 25 10-second cures. We had to make sure we could achieve that and make sure the run time was feasible. But the great thing is if you do go past that run time, it only takes 40 seconds to re-energize and then you can use it again.

Another challenge is our Demi Plus unit has a fan in the handpiece. When you have a fan you need a vent to circulate air and keep the LEDs cool. We don't have a fan or a vent at the tip. We have a heat sink on the tip to keep the LEDs from over heating.

The Demi Ultra is fully sealed. We didn't want to sacrifice ergonomics; we knew we needed to keep the handpiece lightweight but that we still needed to protect its electric components from being damaged by fluids. We created a frame that is made of metal and plastic that fits together to fully seal the handpiece. The challenge was getting those parts to fit together. It took a awhile to get it right so the handpiece was protected without sacrificing the ergonomics Demi products are known for. That was the biggest challenge we overcame in the development process.

**Q**: What other features would you like our readers to know about?

A: One feature the Demi Ultra has that brings peace of mind is a radiometer built into the charging doc. The radiometer instantly communicates charging output and lets dentists know if they need to clean the tip before curing. The user interface is another great feature. We wanted to keep it very simple, so we have one mode and three curing durations. You turniton and it's ready to go. We also have a silent mode feature that many people appreciate.



#### Kerr Corp.

The Demi Ultra LED Ultracapacitor Curing Light System features U-40 Ultracapacitor technology said to re-energize to full power in less than 40 seconds, offering optimal convenience. While ultracapacitors are similar to traditional batteries in many ways, they do work differently. In addition to re-energizing quickly, they are able to maintain their energy capacity year after year. For the dentist, this means more convenience, efficiency and reliability. The curing light also features proprietary C.U.R.E.™ Technology (Curing Uniformity and Reduced Energy), which is said to provide uniform depth of cure with industry-leading low temperatures. Its enhanced collimation delivers more predictable curing power that is less sensitive to the positioning of the tip, while the more uniform beam generates a more consistent depth of cure. Other features include: durable, lightweight construction; comfortable ergonomic design; sealed, fanless design;two-button operation; and a fully-integrated radiometer.

CALL: 800-537-7123 CLICK: kerrdental.com CIRCLE: RS NO. 45 SCAN:



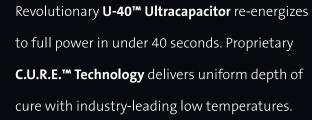
#### Kerr



NO BATTERY

NO CORD

N O E Q U A L



Don't change batteries, change curing lights.



#### **IMADETHAT:**

# **DDS** Rescue

An interview with Liptak Dental Services President/CEO Kenny Schwing about the development process behind DDS Rescue.

Compiled by RENEE KNIGHT





KENNY SCHWING PRESIDENT/CEO, LIPTAK DENTAL SERVICES

he idea for DDS Rescue came from several meetings with the management team at Liptak Dental, a specialized Dental IT Business. All partners have extensive experience in the dental industry and wanted to find a way to save dentists' data and to give them the ability to retrieve that data instantly.

The team found that 80 percent of dental offices they surveyed didn't back up their data at all, hadn't backed up in months or had corrupt files. Too many dentists had nothing saved and were losing their data everyday. The DDS Rescue System was developed to eliminate that problem.

Here, Liptak Dental President/CEO Kenny Schwing tells us about the development process and the strong team behind DDS Rescue:

Q: How long was the development process?

A: Three years. We had to be certain the software and hardware would work properly in the dental office. Then we had to put together the support team that would install the units, monitor them daily, communicate directly with dentists in the event of a problem and be available 24 hours a day to respond to disaster situations. Part of that time was devoted to working closely with two of our vendor partners to establish the proper approach to the dental community. Not only did Liptak Dental need the proper support, the dealers also had to be prepared. During the initial stages, we had the opportunity to work closely with a few dentists to test the system and prepare it for a national introduction.

Before a sale is consummated, Liptak Dental performs a Server Health Check. This procedure determines the size of the data stored on the dentist's hard drive and, most importantly, determines the condition of the server. Most dentists don't realize that 100 percent of all hard drives fail. Unfortunately, no one knows when, so we review the dentist's hardware and advise them of the results. This is an extremely important step and is a free service sponsored by our dealer partners.

Q: What were some of the challenges during the process?

A: It was difficult because we were not interested in offering a typical backup service. We wanted to offer a Business Disaster Recover (BDR) system like big businesses use, but at an affordable price. We started with software that captured everything on the hard drive, and then built everything else around it.

DDS Rescue takes a snapshot of the entire hard drive, including the operating system, data, x-rays, photographs, Quick Books, patient education programs, passwords and favorites. It captures everything every hour and saves it on site and, at night, online to two secure data centers. Even if a dentist's building is destroyed, we can give him or her access to everything, in about 10 minutes, anywhere in North America. We can restore the hard drive on a new DDS Rescue Unit and FedEx it to him or her overnight. In the meantime, we give the dentist access to the data online.

For the entire system to work properly, it took a long time to determine what was needed, from how many people would support the system, to the proper steps from the Health Check to the installation, to installing it properly and quickly and offering it at an affordable price.

The major challenge was finding a process that allowed us to install the system properly. We found dentists were using backup programs that didn't work because their equipment was old, didn't function properly or had other problems. During the testing stage, we had issues because DDS Rescue identifies problems and sends Liptak Dental messages with the information. Almost every installation had a situation. We, as a group, identified the problems, looked for solutions and implemented them.

Now, Liptak Dental performs the Health Check on the server, prior to the sale, so we can determine the condition of the server and the speed of the Internet service. If something negative shows up during our test, we notify the doctor and advise him or her to have an IT Specialist correct it. Once DDS Rescue is installed, Liptak Dental monitors the unit 24/7/365 and will notify dentists if something fails within their server. Making this entire system function properly and efficiently was a huge challenge.

Q: What key features are you most proud of?

A: There are many features I'm proud of, including the fact the system is owned by, designed by, maintained by, serviced by and distributed by dental people. We make decisions based upon the dentists' needs. The unit on site is actually a replacement server that can be activated and used when a disaster happens. The DDS Rescue technical team is available to "fail over" to the DDS Rescue Unit and have data accessible in about 10 minutes. Traditional backup services may take 5+ days to

#### **Liptak Dental Services**

The DDS Rescue data recovery solution is a business continuity solution that includes an onsite failover server, cloud backup and 24-hour system monitoring. DDS Rescue is designed to duplicate programs and data so that in the event of server failure, theft, power loss or natural disaster, a dental practice can be back up and running in as little as 10 minutes by using the failover server or viewing patient information online. DDS Rescue comes with a 3-year warranty.

CALL: 877-547-8251 CLICK: liptakdental.com CIRCLE: RS NO. 47 SCAN:



restore and that's only if the backup is working properly.

DDS Rescue can retrieve just one file when needed. Dentists and their staff accidently delete files regularly. When that happens, we can find the file and reload it. Not only that, DDS Rescue reboots and verifies the backup every night. And when a problem occurs, one of our technicians calls the dentist. If we can't reach anyone, we send an e-mail and continue to call until someone answers. We also notify the dealer that sold them the DDS Rescue System.

We also backup and store everything on the hard drive. Most dentists have no idea how long it will take to get running again when their hard drive crashes. They have a false sense of security that everything can easily be fixed. Unfortunately, they learn the reality of it when a disaster happens.

We are very proud to protect the dentist's most valuable asset, securely, safely and that we can restore it when they need it most. We are also proud to have won the Pride Institute "Best in Class" Award in Technology for 2012.

It's important to note that DDS Rescue is HIPAA compliant and secure. All dentists need to know and understand HIPAA.

Q: How does DDS Rescue make a dentist's life better?

A: That's easy. There is no asset more valuable than their data. It pays for their homes, their children's education, their vacations, their toys, their staff's expenses, everything. We make their lives better because they don't have to worry about losing their data or not being able to restore it when they need it. We care for their data 24/7/365. They don't have to do anything except dentistry.

# If You Don't Need to Save an Image,

NOTHING is Easier!

#### **Seeing is Believing**

**Perfect for Patient Education** 

Patients instantly say yes to your recommended treatment



- Works Right Out of the Box!
- Live Video, Freeze and 3x's Zoom
- No Computer, Software or Training Required
- For Dentists, Hygienists and Assistants
- Simply charge overnight and use all day



#### Dr. Joe Blaes "Pearls for your Practice"

Q QuickLook

"This is a product that evolved because a dentist saw a need for a simple way to take an intraoral image to help a patient understand the solution to a problem. Dr. Robert Clark of Syracuse, N.Y., had a vision that he invented and brought to market. The Intraoral Dental Viewer needs no training, no software, and no computers. What makes DrQuickLook™ different is the viewer. Patients hold the viewer in their hands while the doctor or assistant points out problems. I have always put a large image on a large monitor, so I was wondering how the patient would react to a 3.5-inch LCD screen. The reaction was amazing!"

(Read entire article on our website www.DrQuickLook.com)

#### www.DrQuickLook.com or call direct at 1-888-346-6153

\$895

**Summer Special** 

**ONLY \$795** 

RISK-FREE 30-DAY TRIAL


#### **INCLUDES:**

- DrQuickLook™ Viewer & Wand
- Countertop Charger
- Wall Mount Hardware
- 110 Volt AC Wall Plug
- 200 Sheaths
- 2-Year Warranty

Interested? Circle Product Card No. 48















# "...it's just too easy and too predictable to pass up."

One clinician's take on 3M ESPE's RelyX Luting Plus Resin Modified Glass Ionomer Cement Compiled by RENEE KNIGHT



## RelyX Luting Plus Resin Modified Glass Ionomer Cement

Cleanup of excess cement can take seconds, not minutes, with  $3M^{\mathsf{TM}}$  ESPE $^{\mathsf{TM}}$  RelyX $^{\mathsf{TM}}$  Luting Plus Cement. It's reportedly the first RMGI cement with a tack light cure option for fast, easy cleanup. Available in the dentist-preferred Automix system or the convenient Clicker $^{\mathsf{TM}}$  Dispenser, the cement offers high bond strength, virtually no post-operative sensitivity, sustained fluoride release and enhanced marginal integrity.

#### 3M ESPE

800-634-2249 3mespe.com/RelyXLutingPlus CIRCLE: RS NO. 49

#### SCAN:





**DR. CHRISTOPHER RAMSEY**Jupiter, Fla.
PRACTICING FOR 14 YEARS

s a longtime user of RelyX Luting Cement, Dr. Christopher Ramsey is a fan of the recent addition of a photoinitiator to create RelyX Luting Plus cement. Dr. Ramsey explains why this cement is now more convenient and versatile than ever.

#### What kind of cases do you like to use this cement for?

It's my go-to cement for anything that has a core—zirconium or metal. I think there's something to be said for a cement that's been around a long time and has a proven track record. Today, with full contour zirconium being the most commonly requested restoration in the industry, it's important to have a predictable cement to use with these cases, and I find this material to be very predictable.

# How does the addition of a photoinitiator affect the product's convenience?

Adding the photoinitiator was huge. When you look at where we are with bonding and curing lights and all the great products that are making our lives easier, adding a photoinitator was obviously the next step for this product. We all wanted that. People who use glass ionomer cement already love it, but now, to be able to tack cure excess cement, peel it off and let the rest self cure underneath the restoration is huge.

#### What type of dentists do you think this cement appeals to?

When you look at all the different generations of dentists, there are people who have been practicing a long time, and they want to stay with what they know. On the other hand, newer dentists are saying, "I'm practicing in a new generation of dentistry, and I want to be able to use my curing light to move along quickly."

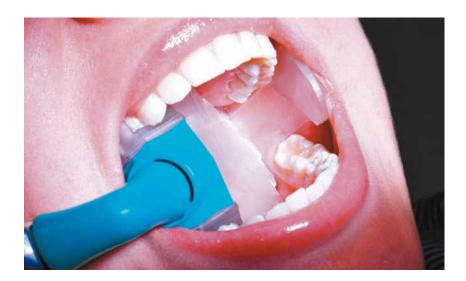
From both angles, RelyX Luting Plus cement is a great solution. It's been around a very long time; it has a proven track record; there's fluoride release—all the things that make glass ionomer cement great. Now that it has a photoinitiator, the technology has really advanced for those convenience-minded dentists, and it makes excess cement removal even faster. There's nothing I'd rather use when I've got something that has a core—it's just too easy and too predictable to pass up.



# Zirc Company's Mr. Thirsty

Contemporary Product Solutions presents its review on this isolation system.

by contemporary product solutions



#### MR. THIRSTY

Mr. Thirsty™ attaches directly into the HVE and retracts the tongue and cheek from folding in or laying over the work area, while removing fluids and debris. When the device is in use, the assistant is able to perform other tasks in the operatory, such as seating patients or taking x-rays. Hygienists can reportedly work during prophies and root planings without interruption to use the saliva ejector. The device is portable and available in a variety of kits. 800-328-3899 • ZIRC.COM

CIRCLE: RS NO. 51





#### **ABOUT THE REVIEW**

With the combination of the world's leaders in their field, Contemporary Product Solutions' dexterous, knowledgeable and experienced leadership team maintains a sharp eye for emerging products in the field of general and restorative dentistry by providing a "Total Office" perspective of clinical information and application, incorporating photographs and videos to assist chairside procedures for better patient results. CPS (cpsmagazine.com) will continue to evaluate one product at a time with professionalism, integrity and a commitment to excellence.

he CPS Evaluation Team combined product reviews for the entire team consisting of dentists assistants hygienists, patient coordinators and the dental laboratory to review this product.

CPS produced the following comments and reviews following its evaluation of Mr. Thirsty by Zirc Company:

#### **Assistant comments**

"It frees the assistant up to not have to hold the tongue or cheek so much, and it keeps everything visible."

**Dentist comments** "A great alternative to Isolite, without the price" "I liked the isolation, and ease of use"

"It supplied excellent access with a dry field. Patient was comfortable. It was easy to place."

#### **Hygienist comments**

- "Main suction on inside face of mouthpiece, which was less likely to get clogged. Hooked directly to high volume"
- "The best thing about Mr. Thirsty is no extra hoses to contend with."

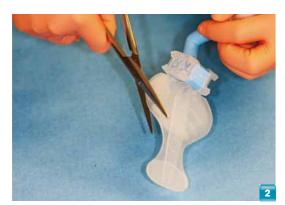
#### **Description**

Zirc's Mr. Thirsty provides evacuation, isolation and retraction in a single device. Mr. Thirsty provides patient with comfort, gives the clinician a clear working field, eliminates the constant interruption to use the saliva ejector, and allows the assistant to perform other duties.

This is a great alternative and very effective isolation device, and inexpensive compared to Isolite.

-Dr. Phillip Talley and Team









- 1. Assemble Mr. Thirsty by placing the bite block into the plastic tubing.
- 2. Trim tongue shield if desired.
- **3.** Position the Bite Block toward the center of the patient's mouth. Insert and move the Bite Block laterally while folding the larger part of the Tongue Shield between the incisal edges of the anterior teeth.
- **4.** Position the narrow neck of the Tongue Shield behind the last molar. Position the cheek retractor so that it is inside the mouth retracting the cheek. Have patient bite down. Turn on HVE and begin treatment.

#### **How it works**

Mr. Thirsty attaches directly to the operatory's existing HVE valve and retracts the tongue and cheek, preventing them from folding in or impinging on the working area while removing fluid and debris. It can be moved to any operatory or dental office. Two parts of Mr. Thirsty require sterilization (the other parts are disposable).

#### **Packaging**

It is available in a number of kits, including the Try Me Kit, which comes with everything necessary to get started with Mr. Thirsty.

#### **Clinical indication**

Zirc's Mr. Thirsty provides evacuation, isolation and retraction in a single device.

#### **Evaluation team feedback**

The CPS evaluation team consisted of 12 offices and used more than 200 patients to evaluate this product. Almost all the evaluation team members felt Mr. Thirsty was a great alternative to the Isolite. Seven of the 12 evaluators have the Isolite in their practice and commented for the price, Mr. Thirsty was a very close second in comparison.

Several evaluators commented the best part about Mr. Thirsty was there were no extra hoses to contend with. Some commented they wished they had different sizes in the Try Me Kit. One evaluator said, "Would be great if it was thicker at the bend area to prevent tongue from getting underneath." Most patients commented on how comfortable Mr. Thirsty was and that the suction was very good. One dentist commented he "would gladly pay more for a solid single piece of metal and wish you didn't have to replace the bite block, just the tongue piece."

Almost all the evaluators said they would recommend Mr. Thirsty to their colleagues. Several team member evaluators would love to see more cool colors to enhance the patient's interest.

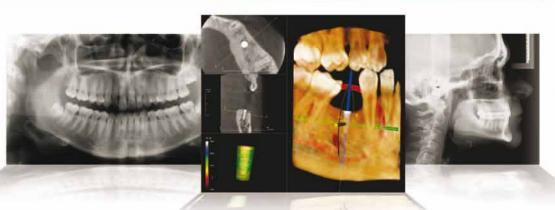


sales@dbidental.com Web: www.dbidental.com 1.800.884.3507

# Your Imaging Future Starts Today...

Continuing Innovation | Dependable Performance | Comprehensive Solutions





Digital Pan. Ceph. 3D.





At Gendex, we design dependable and innovative imaging solutions that provide vital information to support accurate diagnosis and predictable treatment planning. From our earliest days, Gendex has stood by the side of general practitioners and specialists, providing comprehensive imaging solutions to advance the quality of dental health care.

We are committed to delivering continuing innovation, dependable performance, and comprehensive solutions to our customers.

# Enter to Win \$10,000 in Gendex Digital Dollars\*



Check all that apply. Complete and return to enter.

▼ YES!	'ES! Enter me to win \$10,000 off of a Gendex Digital Imaging System*	
☐ YES!	YES! I want to schedule a demo to learn more about Gendex digital solutions	
☐ YES!	YES! I want to learn more about current Gendex promotions	
Practice or Doctor's Name:		
Street Address:		
City, State, 2	ZIP:	
E-mail:		Phone:
Specialty:		No. of Operatories:
Practice Management Program:		

What type of product(s) are you interested in? Please check all that apply:

- ☐ Cone Beam 3D
- ☐ Panoramic X-ray System
- ☐ Digital Intraoral Sensor
- ☐ Digital X-ray Phosphor Plate
- ☐ Handpieces
- ☐ Dental Chair/Light
- Other:

**Gendex Dental Systems:** Call toll-free: 1-888-339-4750 | www.gendex.com

\*By completing and submitting this card, I give Gendex Dental Systems permission to contact me using the information provided above. I understand that no purchase is necessary to participate in this sweepstakes promotion and I do not have to submit to a sales presentation. Sweepstakes runs from August 1, 2013 to July 31, 2014. Drawing held on or around September 15, 2014. Retail value of prize is \$10,000 USD. Please visit 'http://offers.gendex.com/digitaldollars' for complete terms and conditions. Open to US practicing dentists only. Void where prohibited. ©2013 Gendex Dental Systems, GX00630713/A







NO POSTAGE
NECESSARY
IF MAILED
IN THE
UNITED STATES

# BUSINESS REPLY MAIL FIRST-CLASS MAIL PERMIT NO. 7800 ALPHARETTA, GA

POSTAGE WILL BE PAID BY ADDRESSEE

DPR WIN\$10K 0813 5599 GENDEX DENTAL SYSTEMS 4425 ALEXANDER DR STE 100 ALPHARETTA GA 30022-9860







#### **Continuing Innovation**

Intuitive user interface with SmartLogic™ stores the most frequently used settings for optimized workflow. The new SRT™ reduces artifacts from metal and radio-opaque objects to provide clean, crisp images.



#### Dependable Performance

EasyPosition™ system allows for reproducible patient positioning and consistent imaging results.

#### Comprehensive Solutions

All-in-one solution delivering integrated 3D restoration and implant planning software with surgical guide capability.



# ...with the Power of Upgradability

The GXDP-700 Series is a perfect solution for progressive dentistry — dynamic, modular and expandable. As your practice grows and your procedure offerings expand, you can upgrade on your timeline and within your budget, seamlessly and affordably.

Schedule a DEMO today!

Call 1-888-339-4750

or visit www.gendex.com



# Cement your way to successful care

With the use of newer materials on the rise, the world of cements (luting agents) in dentistry has rapidly evolved to meet the needs of today's practitioners. It's more critical now to understand the science behind the products and behind the materials, and to know just what you can expect from the products you use.

by John C. Comisi, DDS, MAGD

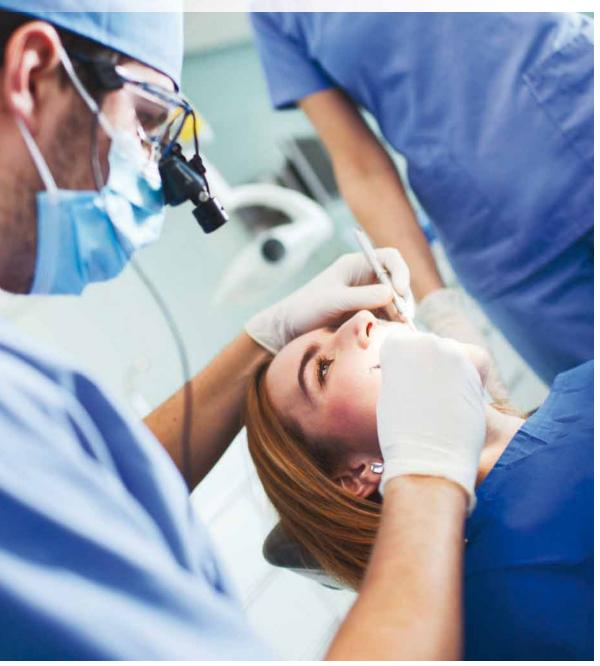


PHOTO: TEMPURA / GETTY IMAGES

he world of cements (luting agents) in dentistry is rapidly evolving. Years ago we had it fairly simple. There were three basic types of cements; cements based on Zinc Oxide (ZOE, ZOP and Polycarboxylate), cements based on Alumino-Silicates (glass ionomers and silicate cements), and eventually resin cements. Life also was simpler because the substrates we were trying to cement to tooth structure were basically one of two types: metal (castings/porcelain fused to metal casting) or "Porcelain Jacket" (PJC) type crowns. These PJCs were brittle and problematic, but they were certainly a leap forward, from an esthetic viewpoint. Resin cements gained favor over the course of time because they worked well for both retentive and "non-retentive" preparations. But they also had their inherent challenges as well, because some bonding agents and resin cements created, in some cases, sensitivity.

Fast forward to today. With the introduction and use of our newer ceramics (lithium disilicate, zirconia, etc.) to add to our traditional full cast and PFM crowns we have added a bit of complexity. We now need to understand the steps necessary to get the lithium disilicate- or zirconia-based crowns to properly adhere to the luting cements we are using. How best do we prepare the intaglio surface and the prepared tooth for cementation and which type of luting agent would be best? In addition to the three luting agents previously mentioned, the recent addition of many new resin modified cements, continued improvements to our resin cements/bonding systems and the introduction of a "nanostructurally integrating cement" bring many new interesting considerations to the cementation equation.

Which claims are valid? How easy or difficult are these materials to work with? What type of longevity can we expect from them? Understanding the science behind the products and behind the materials we intend to use are more important than ever. Bottomline: 1) Understandifyour preparation is a retentive or non-retentive type. 2) Understand how to prepare the intaglio surface properly before cementation. 3) When in doubt, read the instructions. That is what they are there for.

On the following pages you'll find some of newest and best cements available, along with testimonials from clinicians and industry insights from some of the manufacturers. For even more on cements, go to dentalproducts report.com.

#### **FEATURED PRODUCT**

#### 3M™ ESPE™ RelyX™ Ultimate Adhesive Resin Cement

3M™ ESPE™ RelyX™ Ultimate Adhesive Resin Cement delivers bond strength, ease of use and world-class esthetics. Used in combination with 3M™ ESPE™ Scotchbond™ Universal Adhesive, the two products provide exceptional strength and simplicity. Requiring fewer working steps, RelyX Ultimate cement's formulation includes an integrated component that activates the dark cure function of the adhesive and eliminates the need for an additional activator. Approved for a wide range of indications, RelyX Ultimate cement is well suited for CAD/CAM and glass ceramic restorations.

3M ESPE

800-634-2249 

3MESPE.com/RelyXUltimate



#### **Q&A WITH THUY TRAN**

Scientific Affairs Manager for 3M ESPE



# **Q:** What is the most frequent question you hear about this category?

A: Dentists often ask whether there is an easier way to perform adhesive cementation than the traditional use, which can consist of up

to six different components and multiple individual steps—all of which present potential sources for error

# Q: How does 3M<sup>™</sup> ESPE<sup>™</sup> RelyX<sup>™</sup> Ultimate Adhesive Resin Cement seek to answer that question?

A: RelyX Ultimate cement has greatly simplified the adhesive cementation process by reducing the number of components used to only require two steps, which includes the use of one cement syringe—RelyX Ultimate cement—and one bottle of3M™ESPE™Scotchbond™UniversalAdhesive.

**RS NO.54** 

#### **Q:** What about this product helps dentists practice better dentistry?

**A:** RelyX Ultimate cement offers industry leading bond strength and reliable, reproducible results that provide dentists with security, even when cementing the most challenging indications.

#### **Q**: How is RelyX Ultimate cement leading innovation in this category?

A: RelyX Ultimate cement has been designed to work with Scotchbond Universal adhesive, which enables self-etch or total-etch application with the same bottle. It also has an integrated silane and zirconia primer, which eliminates the need for additional bottles and simplifies inventory management. In addition, the cement has an integrated dual cure activator that will self cure the adhesive once it comes in contact with the cement. This eliminates the need for another bottle. Fewer components and steps mean fewer sources for potential error and less chance of expired or missing products.

#### DR. JEFFREY BLANK on 3M™ ESPE™ RelyX™ Ultimate Adhesive Resin Cement



Since I began using 3M™ESPE™RelyX™ Ultimate Adhesive Resin Cement when it was first introduced in early 2012, I have transitioned to using it almost exclusively. The reasons for this are many. Most nota-

bly, it is compatible with any indirect indication. A number of practical features also help explain why RelyX Ultimate cement is so useful. It is dual cure and comes in a base paste/catalyst paste system. It can be dispensed conveniently through a

spiral mixing tip, which helps ensure the proper mix ratio of the two pastes. It handles well and cleans up well. A primary consideration for any cement is its bond strength, and RelyX Ultimate cement performs very well in this area, with strong test data on its adhesion to both dentin and enamel, in self-etch and total-etch modes.

The cement is designed to work in tandem with  $3M^{TM}$  ESPE<sup>TM</sup> Scotchbond<sup>TM</sup> Universal Adhesive, and the combination of these products provides a great way to streamline the adhesion process. Dentists who are tired of stocking multiple resin cements and adhesive systems—as well as learning the various techniques for all these products—now have a go-to system that eliminates these issues.

#### **FEATURED PRODUCT**

#### Ceramir Crown and Bridge

Ceramir Crown and Bridge is a bioceramic dental cement for permanent cementation of conventional prosthetics, including all-ceramic constructions with frames of aluminum oxide or zirconium dioxide (alumina and zirconia). This cement is easy to use, has excellent retention and provides a permanent and stable seal of the interface with a high pH for permanent acid resistance.

Doxa Dental Inc.



#### **Q&A WITH KELLEY REINFELDS**

Director, North America Sales, Doxa Dental Inc.



#### **Q:** What is the most frequent question you hear about this category?

**A:** We often hear from doctors who are confronted with the growing number of choices in the cement world. They want to know if there's really something "new" in this category.

#### **Q**: How does your product seek to answer that question?

**A:** For decades, a doctor's main choice of cements has been GI, resin or some combination of the two. Many companies have significantly improved the offerings in the GI, resin, and RMGI categories, but no one company has really changed the game and offered a completely new technology platform for permanent cements. Doxa has done that in introducing Ceramir to the market—the first bioceramic cement. It uses biological concepts and operates with the same principles as natural remineralization. Because Ceramir works so differently than what was previously available, we seek to educate doctors as much as possible when discussing cements. It's not something that can be communicated in an ad. So, we work with study clubs, state-level and national meetings and help broaden the discussions on cements so it's not just about the older technologies. This focus on education has allowed us to reach many doctors on a much deeper level.

#### Q: What about this product helps dentists in their practice?

**A:** Ceramir is ideal to work with—no need for bonding, etching, primers, silane or special cleaners. It allows for easy seating, effortless clean-up, and the patient loves the lack of taste, smell or any sort of "zing" associated with other cements. In the long term, its excellent retention ensures years of proper function, while the patient also enjoys a complete lack of post-op sensitivity. By saving time and keeping the patient happy, the entire practice should benefit.

#### Q: How is your product leading innovation in this category?

**A:** Ceramir® Crown and Bridge is not just a better, stronger version of an existing cement. It really changed the whole category by bringing a new chemistry platform for cements to the market. Ceramir's unique calcium aluminate chemistry give it benefits that no other cement can claim—apatite formation and a permanent high pH are very clinically significant and unique in this category. Its nano-structural integration also makes it the ideal cement for zirconia, without the need for primers or special cleaners. Those aspects, combined with ease of use and patient preference because of no pain at placement or post-op sensitivity, make Ceramir truly innovative and unique.

#### **FEATURED PRODUCT**

#### **Nexus RMGI**

As the first RMGI available with advanced Nexus Technology, Kerr's Nexus RMGI provides an optimal gel state and 2-3 second tack cure capability to ensure easy One-Peel™ cleanup every time. The dual-adhesive system coupled with an optimized resin matrix delivers significantly higher bond strength to tooth structures and common substrates while enhancing the stability and marginal integrity of the restoration. It is delivered in a convenient automix syringe.

#### Kerr Corp.



#### **Q&A WITH NICK DOMINICO**

Product Manager, Permanent Cements



# **Q:** What is the most frequent question you hear about this category?

A: One we hear often is, "does it require a desensitizing agent, like Gluma, to reduce the incidence of post-operative sensitivity?"

#### **Q:** How does your product

#### seek to answer that question?

**A:** When it comes to cementation there are two main causes of post-operative sensitivity: 1) use of a separate bonding agent; and 2) improper mixing of the cement. Nexus RMGI is self-adhesive, so it does not require a bonding agent. In addition, Nexus RMGI has an automix syringe delivery system, which ensures the cement is properly mixed every time, resulting in optimal physical properties with no post-operative sensitivity.

#### **Q**: What about this product helps dentists practice better dentistry?

**A:** RMGI is the least technique sensitive cement on the market. In addition, RMGI cements have the best

long-term clinical success while also being a low-cost alternative to resin cements. When appropriate, we think RMGI cements should be clinicians' first choice.

#### **Q**: How is your product leading innovation in this category?

A: There are three complaints with the majority of RMGI cements on the market today: poor cleanup, low bond strengths and poor esthetics. Nexus RMGI's Nexus Technology provides improved cleanup and esthetics while its dual adhesive technology drives its bond strengths to all substrates. The product also has the option to tack cure to expedite gel state, so excess cement can be quickly and easily removed. The stability of our initiator system—combined with the fact that Nexus RMGI is less soluble—results in a cement that is more color stable, which results in better esthetics. The product's improved bond strengths combined with enhanced physical properties are indicative of superior marginal integrity, which results in better sealing and lower incidences of secondary caries at the margins.

#### DR. JOHN C. COMISI on Nexus RMGI



"Nexus RMGI Luting Cement is an easy-to-use luting cement. In my clinical evaluations I found that dispensing was easy, cleanup was easy and post-operative sensitivity was non-existent. Overall Nexus RMGI Luting Cement is a great addition to my armamentarium."

#### DR. GARY M. RADZ on Nexus RMGI



"The Nexus RMGI is a great addition to our cementation options! We love the simple delivery system, the easy clean up...and the fact that our patients do not experience any post-operative sensitivity!"

#### FEATURED PRODUCT

#### **Multilink Automix System**

Designed for adhesive cementation techniques, Multilink Automix System offers an enhanced adhesive formula that allows for simpler cleanup of excess material using a quarter light curing technique. Additional features include a new shade, try-in pastes and room temperature storage. The cement is recommended for IPS e.max users.

#### Ivoclar Vivadent Inc.

800-533-6825 
ivoclarvivadent.com



#### **Q&A WITH CHET SPIVEY**

Director of Marketing -- Clinical



# **Q:** What is the most frequent question you hear about this category?

**A:** What cement do I use where? With the vast number of cements on the market today, cementation selection can become very confusing. Should the restoration be bonded in place, or cemented in place?

When the choice is to "bond," most dentists prefer to have one adhesive luting system that can be used for all types of restorations, regardless of indication.

#### **Q:** How does your product seek to answer that question?

A: Multilink Automix is a universal adhesive luting-composite system that can be used to bond all types of restorative materials to tooth structure (e.g. metal, zirconia, alumina, composite, lithium disilicate, etc.). Multilink Automix luting-composite features a self-curing initiator system with the option to light cure. As a result, the cement will polymerize completely without exposure to a curing light and regardless of the opacity, shade or thickness of the restoration. When exposure to a curing light is possible (e.g. curing through IPS e.max), the material may be light cured to speed the cementation process. In addition, the self-curing, self-etching dentin/enamel primer generates

#### PRODUCT WATCH

immediate, high-level bond strengths to both dentin and enamel leading to long-term success.

#### Q: What about this category helps dentists practice better dentistry?

A: The introduction of new adhesive-luting systems with faster, easy application has led to more dentists bonding their restorations in place. This leads to higher bond strengths, improved seal at the margin and longer-lasting restorations, especially in the category of all-ceramics.

#### Q: How is your product leading innovation in this category?

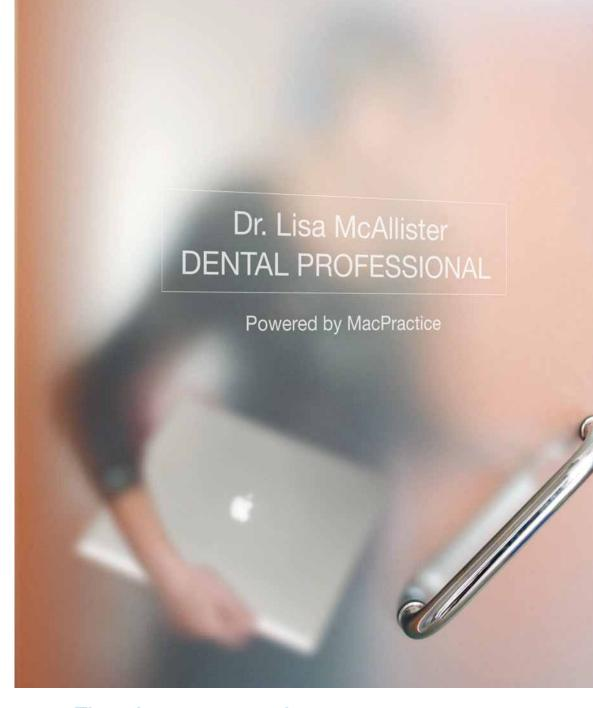
A: With a focus on an easy placement procedure, by limiting the number of steps without compromising bond strength or other physical properties, Multilink Automix has become the leading adhesive luting-composite system in North America.

#### DR. MICHAEL DITOLLA on Multilink Automix System



"Since nearly 100% of the singleunit crowns that I have done over the last four years are fabricated from either full-contour zirconia or IPS e.max, Multilink Automix Next Generation (NG) is by far my preferred way to bond these restorations into place. Because it's a self-cure resin cement I don't

have to worry with a thick zirconia crown where I am not sure that a curing light could penetrate. And since it has a light cure option, I can cure for one or two seconds at each of the four line angles of the tooth, so that I can take advantage of its easy clean up during the gel state. Since it comes in four shades and three translucencies, there is no worry using it to bond more translucent restorations such as IPS e.max and IPS Empress. The NG chemistry also allows you to store the entire kit at room temperature, so you'll never have to watch your assistant scamper off to the refrigerator when seating indirect restorations."



#### The advantages are clear. MacPractice integrates into your life and work.

Your practice management and clinical software should enable you to run your practice effectively and affordably with confidence. It should integrate with your lifestyle, your iPads, iPhones and Macs at home.

You wouldn't buy a PC for your home, why would you want one in your practice? MacPractice has its finger on the pulse of dental software and technology. Our future-proof solution provides comprehensive functionality to manage your office and patient relationships.

An experienced, dedicated MacPractice Practice Consultant is ready to visit your office to demonstrate how MacPractice works - giving you confidence to choose the most capable and powerful dental technology designed specifically for Apple devices.

Macs-imize your practice with MacPractice. www.macpractice.com/dpr | (855) 679-0033





August 2013

#### **FEATURED PRODUCT**

#### PermaCem 2.0

Using both chemical and mechanical adhesion, PermaCem 2.0 permanent cement is said to provide an exceptionally strong bond to zirconium restorations. The dual-curing properties of the cement provide a strong bond across all substrates. Formulated for easy cleanup, the optimized viscosity and no-drip formulation provide fast and easy removal of excess, resulting in less stress and chair time for the clinician. As a single-step cement, it provides the added benefit of not requiring etching.





#### **Q&A WITH WAYNE FLAVIN**

Director of Scientific Affairs, DMG America



# **Q:** What is the most frequent question you hear about this category?

**A:** The most commonly asked question that we get would be, 'will your cement bond to zirconia?'

# Q: How does your product seek to answer that question?

**A:** PermaCem 2.0 is a new self-adhesive resin cement with very special capabilities. The product is especially well-suited to zirconia-based ceramics because of its unique chemistry but also provides exceptional adhesion to all other substrates.

Today's ceramic restorations provide the esthetics and strength that dentists want and expect; metal-free composition, high esthetics, superior physical properties for fracture resistance, all in a cost-effective package. The basis for these qualities comes from the structure of zirconia, which also presents the dentist with some challenges in cementation of these materials. Until recently, clinicians have had to accept compromises in reliability between adhesion and esthetics when working with zirconia based restorations. Unfortunately, many of today's self-adhesive composite cements have not been ideally suited to achieving reliable cementation with zirconia.

PermaCem 2.0's self-adhesive formula provides outstanding adhesive strength to zirconia without the need

for separate etching, priming or bonding steps. The secret lies in the material's composition; the special adhesive monomer formula produces superior natural self-adhesion without the compromises associated with traditional permanent cements.

PermaCem 2.0 also provides exceptional adhesive strength to all other restorative materials as well, including silicate ceramics, metals, composite restorations or glass fiber reinforced posts. The "Flow 2.0" formula also provides for easy handling and exceptional excess removal, solving yet another problem that some self-adhesive resin cements present.

#### **Q:** What about this category helps dentists practice better dentistry?

**A:** Self-adhesive resin cements should provide a fast, uncomplicated way to securely cement virtually all of today's modern crown and bridge materials in a single step. Using self-adhesive resin cements should take all of the guesswork out of cementing today's all-ceramic materials and provide for fast and easy cleanup.

#### **Q:** How is your product leading innovation in this category?

**A:** PermaCem 2.0's innovative molecular structure helps produce the highest shear bond to strength to zirconia of any other leading self-adhesive cement without the need for any additional steps or preparations. This strength and simplicity are the key features of PermaCem 2.0. Simplicity, strength and value are the hallmarks of DMG America's PermaCem 2.0.

#### **FEATURED PRODUCT**

#### G-CEM LinkAce™

G-CEM LinkAce, the new generation of self-adhesive resin cement, has been optimized to provide a simple solution for the most common challenges clinicians face during indirect restorative procedures:

Optimal self-cure mode—Through a new advanced initiator system (chemical), G-CEM LinkAce reportedly offers the highest polymerization in self-cure mode; high bond durability in one step—The proprietary phosphate monomers of G-CEM LinkAce provide a high bond durability to zirconia restorations that actually increases over time; Exceptional color stability—G-CEM LinkAce shows very low water sorption and is HEMA-free, delivering exceptional color stability, making it well-suited for all-ceramic and lithium disilicate crowns; optimal wear resistance—Small homogeneously distributed particles give peace of mind when luting CAD/CAM and metal-free restorations; easy excess cement removal—Excess cement is easily removed after only a 1-2 second tack cure.

Delivered in double-barrel automix syringe, the cement is designed for the adhesive luting of all-ceramic, metal and composite indirect restorations. Automix tips for endodontic procedures are now included in every package. In addition to A2 and translucent, shade selection has expanded to include an opaque (AO3) and bleach (BO1).

#### GC America Inc.

800-323-7063 • gcamerica.com



#### FEATURED PRODUCT



#### SmartCem2

SmartCem®2 Self-Adhesive Cement is a two-component, dual-cure, high strength self-adhesive cement that contains fluoride. SmartCem®2 Cement combines esthetic shading with a self-etching adhesive, making it suitable for the permanent cementation of metal, PFM, resin/composite, ceramic and porcelain inlays, onlays, crowns and bridges and endodontic posts without application of a separate dentin/enamel adhesive bonding agent/system. Cured SmartCem®2 Cement is essentially hydrophobic, minimizing post-cure water sorption, solubility and hygroscopic expansion.

#### **DENTSPLY Caulk**

800-LD-CAULK ⊚ caulk.com



#### FEATURED PRODUCT

#### **eCEMENT™**

Designed to be a complete system for the easy cementation of lithium disilicate restorations, BISCO'S eCEMENT  $^{\text{\tiny IM}}$  is a kit featuring high-strength resin cements formulated to provide esthetics at the margin and long-term retention of single- or multiple-unit restorations. The eCEMENT  $^{\text{\tiny IM}}$  kit includes a combination of advanced and effective products coupled with all the components needed for cementation of lithium disilicate restorations. eCEMENT  $^{\text{\tiny IM}}$  is compatible with crowns, bridges and veneers regardless of whether the restorations are milled or pressed. The cement also provides shade stability and is radiopaque. eCEMENT  $^{\text{\tiny IM}}$  is an all-in-one kit designed to save time and money when placing lithium disilicate restorations.



#### DR. DAVID HORNBROOK on eCement



The use of lithium disilicate (IPS e.max®) has become increasingly more popular over the last few years for both anterior and posterior restorations. Confusion, however, still exists in how these restorations should be cemented to provide optimal esthetics, retention and fracture resistance. BISCO has made it very easy to predictably cement these restorations by developing eCEMENT $^{\text{TM}}$ , a lithium disilicate cementation kit.

This kit is comprehensive and includes all the components needed to successfully cement lithium disilicate

restorations. The porcelain etch is a 4% buffered hydrofluoric acid that is used to treat the lithium disilicate surface. The consistency and handling is very easy to use compared with other HF acids. The dentin and enamel etch, SELECT HV  $^{\otimes}$  ETCH w/BAC is by far my favorite etch on the market. The consistency and viscosity is such that it can easily be limited to enamel only for those using a self-etching adhesive and want to increase the bond to enamel by etching, yet do not want to get any of the etchant on the dentin. It also contains Benzalkonium Chloride (BAC), an antimicrobial agent. The adhesive in this kit is ALL-BOND UNIVERSAL  $^{\otimes}$ . This is an alcohol-based single bottle system that can be used with either the total-etch or self-etching techniques.

The dual-cure resin cement is one of the very best on the market that I have worked with. It is excellent with a "Tack & Wave" technique and the excess easily peels away from the restoration margins after waving. The anterior light-cure-only cement comes in two shades: Translucent and Milky Bright. Overall, this is an excellent system, which includes everything you need to bond in a lithium disilicate restoration.

#### **Q&A WITH PAUL L. CHILD JR., DMD, CDT**

Executive Vice President BISCO Dental Products



#### a: What is the most frequent question or concern you hear from dental professionals about this category?

**A:** Most often we get asked about the proper protocol for cementing ceramic-based restora-

tions: "When can I cement?" versus "When should I bond?" Using a conventional cement, such as resin-modified glass ionomer or even a self-adhesive resin cement like BisCem® (BISCO), is a simple procedure that is successful when used where indicated. However, when the restoration needs to be bonded, dentists often find themselves searching for the proper protocols.

# **Q:** How does your company, or your product specifically, seek to answer that question or meet that need?

A: eCEMENT™ from BISCO was developed to simplify the cementation protocol for lithium disilicate restorations, including the techniques to treat the restoration with hydrofluoric acid and a silane primer, and a guide for selecting either a dual-cured or light-cured resin cement. Our instructions are simple to follow; any clinician can successfully use eCE-MENT™ to bond a lithium disilicate restoration in place. The kit comes with everything a clinician needs to successfully bond these types of restorations. eCEMENT™ is a unique product that meets the demands of clinicians desiring to simplify their cement selection, and the overall procedure.

BISCO also offers other cementation systems that simplify the protocol for dentists, including Choice™ 2 for veneer cementation, and Duo-link Universal™ for cementation of all indirect substrates, including zirconia.

#### Q: What about this product category do you think helps the dentist practice better clinical dentistry?

**A:** Learning and understanding dental cements can take some time for the clinician to master. Interactions with the restorative material, its thickness, its optical properties, the tooth color, the cements optical and physical properties—all can influence the outcome. However, once the

clinician understands these properties, he or she can successfully match nature, even in the most difficult cases. BISCO provides the clinicians with the best cementation system that allows for highly esthetic results, as well as ensuring long-lasting restorations. Clinicians clearly do not enjoy providing restorations again because of failures, such as de-bonding. Understanding what cements are best for the restoration and tooth being serviced, and how to provide a tight seal that will last for many years, is integral to the longevity and success of any restoration.

## **Q**: How is your company or product leading the way for innovation in this category?

A BISCO offers a broad array of cementation products, all designed for optimum performance in the patients' mouths. In addition, BISCO's unique chemistry of our resin cements allows for a high conversion in both the light-cured and the self-cured modes. Many dual-cured resin cements have a high conversion only in one of the two modes. BISCO provides the clinician with confidence that the patient's new restoration will be fully cured into place, whether it is highly transparent or opaque. New and innovative products are always being developed at BISCO, and our customers can expect exciting introductions in the future.

# 10RKHORSE

NEWTOM IMAGE QUALITY IN A DIGITAL PAN – NOW AVAILABLE EXCLUSIVELY FROM BIOLASE



Digital panorex technology can become the workhorse in any dental practice. Introducing NewTom VG3, exclusively from BIOLASE. Greater resolution, fidelity, and NewTom's legendary image quality – available in an affordable, scalable platform that grows with your practice. Call us today, and we'll show you how.



EPIC TOTAL DIODE SOLUTION | 3SHAPE TRIOS | WATERLASE IPLUS

#### BEST-IN-CLASS TECHNOLOGY ALSO AVAILABLE FROM BIOLASE



#### **EPIC**

More than just a standard diode laser for soft tissue surgery, EPIC expands your treatments and ROI with Laser Whitening and exclusive Pain Therapy mode. Get your EPIC today.

epic



#### 3Shape TRIOS

Put the impression material away! Provide accurate digital impressions. Digital intraoral 3D scanning made fast, easy and

3shape<sup>▶</sup>TRIOS



#### WATERLASE IPLUS iPlus"

The #1 All Tissue Laser

Interested? Circle Product Card No. 62

Copyright © BIOLASE, Inc. All rights reserved. For use by licensed dental professionals only











#### MORE TOP PRODUCTS...

Ó

#### Technique

#### GET ZIRCONIA RIGHT

A step-by-step using KOMET USA's LD0707 system to cut zirconia crowns.



#### **Tech Brief**

## PELTON & CRANE'S SPIRIT 3000

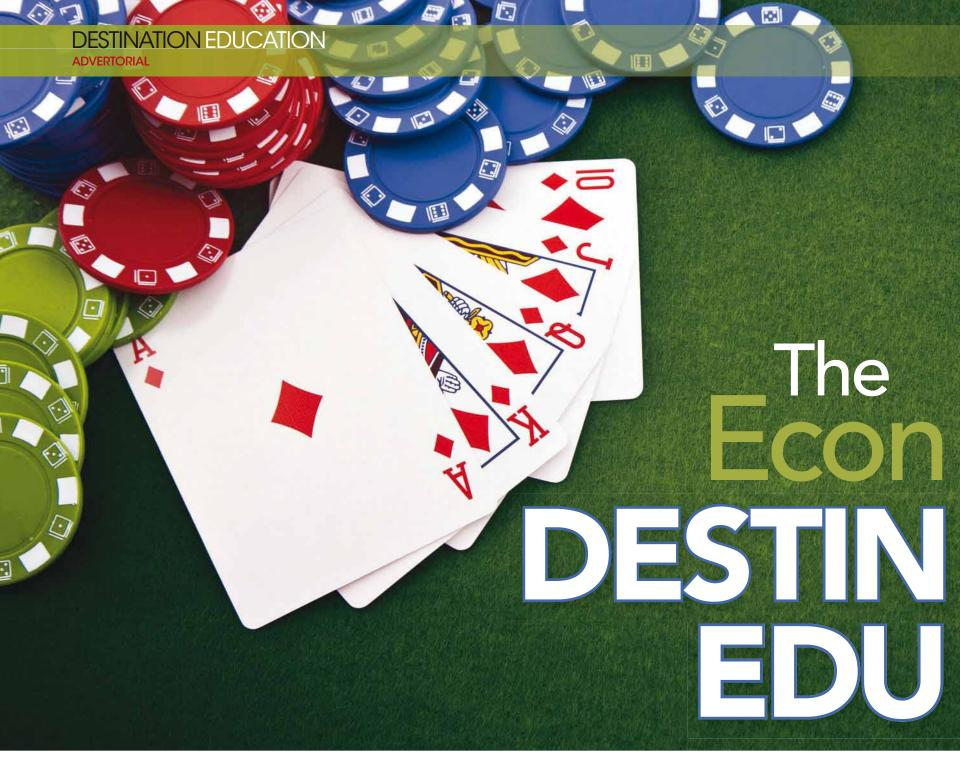
A closer look at this ergonomic, sleek dental chair.



August 2013







With so much free continuing education available today, you may have a difficult time mustering the enthusiasm to drop any dollar amount on educational programming for you and your team. With the current glut of CE options, however, it is important to evaluate your choices through a rubric based on value, rather than cost alone.

DenMat's Destination Education CE Forum, Nov. 8-10 at Caesars Palace Hotel and Casino in Las Vegas, is all about helping you get the best bang for your buck. Here's how:



#### Access to 13 dynamic speakers

At any other event, this line-up wouldn't be part of the "base" registration

fee. At Destination Education, you get the A-list talent without being asked to drop additional dollars on a per-presentation basis. With a marquee that includes Dr. Mike Miyasaki and Dr. Christian Coachman among other world-renowned presenters, that's no small thing.



Of the 20 courses being offered over the three-day forum, eight are focused on

either saving money or making money for your practice. Highlights include Dr. Mike Kesner's "Double Your Case Acceptance with One Sentence" and Dr. Lou Graham's "A Sound Recession Proof Restorative/Hygiene Practice."

When you layer in the first-class instruction in delivering a wider range of cosmetic procedures and higher quality esthetic results, you're looking at potential profit drivers that are almost incalculable.

Incorporating just a few tips and tricks from Destination Education will more than cover the \$1,295 cost of attendance.

#### Efficient education

When it comes to dental continuing education credits, the requirements and reporting frequency dif-

fer from state to state. On average, though, you're looking at 15-20 CE credits per year. Destination Education is offering 17 CE credits, meaning you can knock out the majority (if not all) of your educational needs for the year in one event, for roughly \$76 a credit.

PHOTO: ISTOCKPHOTO / THINKSTOCK

#### **DESTINATION EDUCATION**









**INJECTABLES** 

**THINNOVATION** 

MONEY

Can you afford it? 5 reasons you can't afford to miss it!

BY THAIS CARTER

# OMICS of

#### DenMat offers the hotel hook-up

At the time of publication, the "Best Rate Guarantee" being offered by

Caesars Palace was (on average) \$280 per night. If you're there for the Destination Education event, the DenMatrate is \$189 per night during event peak nights (Nov. 7 - Nov. 9). That's almost \$100 savings per night! If you've even considered planning a trip to Las Vegas in the near future, it would be silly not to take advantage of this outstanding deal.



#### Traveling to Vegas is cheap and easy

These days, there are few places easier to get to than Las Vegas. Right

now, according to TripAdvisor.com, 76 airlines operate out of Las Vegas' McCarran International Airport, with nonstop flights to 139 cities. Every week, at least 9,121 domestic flights depart from McCarran.

And the X-Factor that swings Destination Education in your financial favor? You could win big! Whether slots, roulette or poker is your game - one good pull, bet or hand is all it takes.

The good news is, you don't have to rely on luck alone. With the speakers and seminars available at a great value, DenMat's Destination Education is a safe bet! •

# **Affordable Sleep Solutions by** Sleep Right'R

#### NO-BOIL® Dental Guard Approved

#### An affordable alternative to lab made guards

- protects teeth from bruxism
- helps treat TMJ disorders
- works with braces & appliances
- short-term pain relief from occlusal interference

Quickly adjusts to fit all sizes without boiling water

#### Reusable Nasal Breathe Aid

#### A comfortable alternative to skin-pulling strips

- relieves nasal congestion
- reduces snoring



Flexes to expand your nasal passages without adhesive strips

#### **Personalized Tongue Cleaner**

#### Removes plaque that causes bad breath

 provides firm cleaning pressure (no gagging & not flimsy) storage compartment inside handle



Personalized with your practice name >>>

(816) 555.6789



or call 1.888.792.0865

**Spintek** designing health & comfort Interested? Circle Product Card No. 64

Available through:

HENRY SCHEIN® To order: 1.800.372.4346

53



Dental Products Report is one of the primary media partners for the PRIDE INSTITUTE'S "BEST OF CLASS" TECHNOLOGY FAIR. We'll provide coverage on the honorees throughout the year.

# 2013 BEST OF CLASS" HONORES EN RETIONRULE DE LA CONTROLLA DE L

Part I looks at four of the 18 products recognized for excellence by The Pride Institute Technology Panel. Compiled by THAIS CARTER

Chosen by a distinguished panel comprised of some of the most forward-looking dentists in the industry, this year's winners were narrowed down after lively debate.

In each issue between now and October we will highlight a handful of the 18 honorees. You'll find general information on the product, insights from the panel-

ists and a testimonial from a relatable user who has seen that excellence in his or her own practice.

All of this background prepares you to see the products in action at the "Best of Class" Technology Fair at the ADA Annual Session in New Orleans.

#### **3SHAPE TRIOS® COLOR**

3Shape TRIOS® Color is a next-generation intraoral impression solution that is fast, accurate and easy to use. TRIOS is built on 3Shape's Ultrafast Optical Sectioning<sup>™</sup> technology and its features include powder-free scanning, high accuracy capture in color, optimized scanning for an extensive range of indications, clinical scan validation, intuitive Smart-Touch user interface and more. Scanning is easy with TRIOS®. There is no need to hold the scanner at a specific angle or distance for focus and dentists or assistants can even rest the scanner on the teeth for support as they scan. The system contains a broad array of smart tools that lets dentists edit their scans and easily rescan specific areas. The integration with the Communicate™ cloud allows dentists and labs to interact and exchange case information, 3D designs, 2D treatment previews and comments.





In addition to the scans, the unit is available in a component configuration eliminating the cart, giving many installation options. 3Shape has been a staple in the lab business and has brought their expertise to the chairside."

—Dr. Paul Feuerstein

3Shape has done a tremendous amount of R&D and created a device that incorporates many features that digital impression users have been longing for."

—Dr. John Flucke

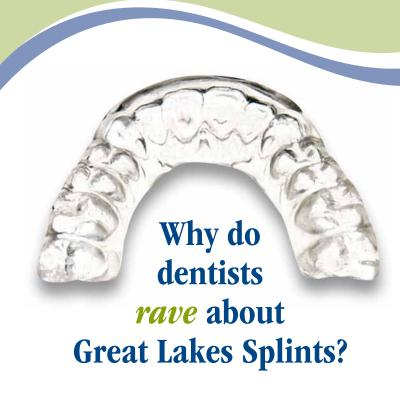
This technology allows for powder-free scanning in color with an incredibly easy workflow and very low learning curve. In addition, the software package allows practitioners to access their scans via an iPad app and directly communicate with their laboratory with regards to the digital model work and proposed contour of restorations."

—Dr. Parag Kachalia

#### In My Experience | Dr. David Wohl

Without a doubt, 3Shape TRIOS Digital Scanning has been the most significant and dramatic addition to our practice in my 32 years of practice. Integration was seamless and the training was simple. On the second day we were scanning multiple unit cases, which delivered with no adjustments. Patients value our commitment to investing in cutting edge technology for their benefit. Not only have we decreased our appointment time, increased our patient confidence and comfort, but we significantly increased the accuracy and the longevity of the restorations we provide to our patients. Implants, conventional crown and bridge, cosmetics; it's a win-win—everyone benefits. Our transition into the age of digital dentistry could not have been more rewarding or simplistic without 3Shape TRIOS.

For more information, visit **3shapedental.com.** 



It's true. Customers continually report that Great Lakes splints:

- Seat perfectly—the first time. Time after time.
- Require little or no occlusal adjustment
- Are supported by a responsive, knowledgeable staff

# Can you *rave* about your splints?

Make your next splint a Great Lakes splint.

We'll exceed your expectations.

Speak with a splint specialist 1.800.828.7626 or visit www.greatlakessplints.com

Great Lakes —
The only digital splint lab in the U.S.





#### **ACTION RUN® CLINICAL REACTIVATOR®**

Dormant patients need more than a generic reason to return. Action-Run's Clinical Reactivator® service gives all your dormant patients clinically personalized reasons to come back. Instead of simple, generic automated e-mail or text solutions, ActionRun can analyze each patient's clinical record and compel dormant patients to return with clinical reasons specific to them-even without a treatment plan. Clinical Reactivator® is automated and requires no involvement from your staff. Because it is cloud-based, there is no hardware or software to buy or maintain. By effectively reactivating your dormant patients, ActionRun helps you improve those patients' health while boosting your production. Because it works so consistently well, ActionRun offers a performance guarantee based on your production from reactivated patients. Clinical Reactivator® is part of a complete line of HIPPA-compliant patient communication solutions offered by ActionRun.



I am a client and have found the service to be a plus for our practice. My staff likes the fact that ActionRun does all of its work 'behind the scenes' and requires no effort by my administrative team. The system functions autonomously to encourage patients to return to the practice and complete necessary treatment that helps boost monthly production numbers."

—Dr. John Flucke

There are other reactivation services but none are as sophisticated as ActionRun. It uses advanced technologies like cloud computing, data mining, targeted marketing and self-learning artificial intelligence in a fully automated e-service."

—Dr. Larry Emmott

#### In My Experience | Dr. Sean Mohn

In my two years using ActionRun, it has generated more than \$129,600 in production I otherwise would not have seen. ActionRun's clinically personalized reactivation works quantifiably and consistently well on dormant patients, better than other generic communication systems. Dormant patients really need more than just a generic reason to return. ActionRun has consistently brought back patients dormant for years, each generating up to thousands of dollars in production. ActionRun solves the classic reactivation problem in ways no others have, far more effectively than anything else I've seen. It is truly revolutionary, innovative and a key component of my practice.

For more information, visit actionrun.com.



TO YOUR PRACTICE WITH INVISALIGN®

More patients want the solution they can barely see





Many solutions claim to grow your practice, yet fall short of delivering the clinical results you expect. Invisalign not only delivers improved clinical outcomes, but it also delivers demand. Patients are eager to achieve a great smile with a virtually undetectable solution. The facts speak for themselves—and show how Invisalign could grow your dental practice:

- 2 million patients have already chosen Invisalign
- 93% of Invisalign patients are satisfied with their investment
- Improved clinical outcomes with the innovative technology of Invisalign<sup>G4</sup>

It's a great time to bring Invisalign into your practice and start attracting new patients. Get started by signing up for training today. No annual case or continuing education requirements needed.

Register now! Visit: www.invisalign.com/provider

Register for any 2013 Align-sponsored CEI course by 9/30/2013 and receive \$1,000 off the course fee when you bring your team. Up to eight staff members attend for free, and each additional staff member may attend for \$150 each. Course discounts may not apply to co-sponsored events.

Save \$3,250 on Invisalign Training!

Register for any 2013 Align Technology-hosted Clear Essential 1 (CE1) training and take \$1,000 off your tuition only \$995 after discount.

Offer ends September 30, 2013

CODE = 1000OFF



#### ALIGN TECHNOLOGY SMARTTRACK™

Highly elastic SmartTrack™ aligner material is said to deliver gentle, more constant force to improve control of tooth movements with aligner treatment. When the aligner is stretched, the material returns more closely to the programmed aligner shape to improve tracking.

The material delivers a low initial insertion force for improved patient comfort, while maintaining more constant force. It is designed to more precisely conform to the tooth morphology, attachments and interproximal spaces to improve control of tooth movement and finishing. It requires no changes to current treatment procedures.



Trays simply fit much better than all prior clear aligner materials. The SmartTrack material adapts very well to the contours of the patient's dentition, allowing cases to progress more predictably. Equally important, patients report that trays are more comfortable than prior clear aligners."

—Dr. Parag Kachalia

#### In My Experience | Dr. Ben Miraglia

Luckily, I was invited to join in the clinical trials with the SmartTrack so I have been using it on my patients for almost a full year now. SmartTrack is easier to handle for patients. It is a more comfortable material with a little more flexibility. This allows patients to place and remove their aligners easily. The flexibility allows both dentist and patient to use Invisalign on even more severe cases of crowding with the confidence that the aligner can be placed accurately and removed comfortably. The previous material was a little more rigid, making it a slight negative for severe cases due to the path of insertion. Clinically, SmartTrack delivers the control necessary to correct any malocclusion, no matter how severe. I pride myself on using Invisalign as a comprehensive orthodontic technique to move all 28 teeth where they belong in an ideal occlusion. I use the aligners to perform significant expansion and rotation of molars. It has never disappointed and I continue to challenge the material by selecting more difficult cases.

For more information, visit aligntech.com.



## The Total Package

Summer Sizzle Specials End Soon, Call Today for Details!



## Dream Sensors

- World class support and training included
- Award winning image quality
- · Best warranty in the industry
- The most open imaging system (works with virtually all digital dental products)
- No recurring fees

## Dream Software

- Send prescriptions electronically
- Electronically capture signed documents
- Create clinical notes automatically
- · Verify patient insurance online
- Send x-ray attachments electronically
- The best appointment book and ledger on the market









#### Buy Sensors and Software Seperately or Together

Combining the DentiMax Dream Sensor and Practice Management Software makes a complete integrated system. However, if your office is already married to either a practice management or digital imaging system, DentiMax can make your partial system complete!

Interested? Circle Product Card No. 73

&

#### **DOXA CERAMIR**

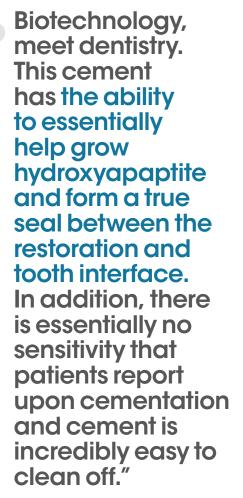
Ceramir is an advanced technology used to create a new class of materials called Nanostructurally Integrating Bioceramics (NIB). This Ceramir technology—which holds more than 100 patents—is the result of more than 25 years of extensive bioceramic research by Doxa. New Ceramir Crown & Bridge permanent cement is the first product using NIB technology, creating a resilient, more natural, biocompatible dental luting cement that integrates with natural tooth structure, is stable in the mouth and exhibits tooth-like physical and mechanical properties. It is a self-sealing material that results in an alkaline seal for permanent acid resistance. Ceramir Crown & Bridge is indicated for PFM, zirconia, gold, metal and lithium disilicate full coverage crowns and bridges, as well as gold inlays and onlays, and metal pre-fab or cast metal posts. Ceramir eliminates the need for bonding agents, conditioners, special cleaners, and primers. It also cleans up easily, and patients are pleased because of no pain during placement, or post-op sensitivity. It's a new way to think about cementation.





A cement that you can use with any restoration you choose. Bonds to zirconia and great with e.Max or PFMs."

—Dr. Marty Jablow



—Dr. Parag Kachalia

This is one of those products that seems too good to be true...until you use it. Great adhesion, minimal (if any) sensitivity, and bioactive nano-materials. If you haven't tried Ceramir yet, you should."

—Dr. John Flucke

#### In My Experience Dr. Brian J. Gray

At three plus years of continual use in my practice, when compared to ALL other general luting agents, Ceramir has proven to be the most superior material. Easy to use, easy to clean up, biocompatible and zero sensitivity—Ceramir is a trusted and regular part of my prosthetic armamentarium.

For more information, visit **ceramirus.com**.

# Gloves so Amazing<sup>™</sup> and thin, you'll fly through your day.



Thinner, lighter, and more flexible than standard nitrile, our new Amazing™ gloves are so comfortable that you'll feel the day just fly by.

That's because they're so thin and flexible, they conform perfectly to your hands to give you the superpowers you need to conquer the day. Amazing's unique nitrile formulation is thin and flexible enough to deliver higher tactile sensitivity, yet strong and safe enough to perform under pressure.

For your **FREE BOX** of Amazing™

Call 1-877-AURELIA (1-877-287-3542) (Mention Code : DPR08)

Limit 1 per customer only. Allow 4-6 weeks for delivery.



Enter the Amazing™ Glove Challenge at www.facebook.com/aurelia-

gloves. To enter:

1) Like our Facebook page today
2) Look for a special post with
the official Amazing Challenge
email address 3) Email us your
name and office address 4) See
if our new Amazing gloves aren't
the most comfortable nitrile
gloves you've ever worn.





#### **EXPO EDUCATION**

The Pride Institute "Best of Class" panel does more than just honor outstanding technologies — it works with the ADA to provide education that helps general dentists take advantage of leading edge products and services. Here are some highlights:

- The High-Tech Dental Toolbox: Technology to Rev Up Your Practice
  - Dr. Martin Jablow
- Maximize Your New Technology ROI Amy Morgan
- Best of Class and Why They're Best in My Practice
  - Dr. John Flucke
- Dentistry 2.0: Have We Entered a New Era of Dentistry?
  - Dr. Parag Kachalia
- Online Reviews Demystified: The Secrets to Providing Social Proof for Your Practice Naomi Cooper

- New and Future High-Tech Products for Your Practice
  - Dr. Paul Feuerstein
- Refining ROI: Making Every Technology Purchase Count Amy Morgan
- The Social Media Rules of Engagement 2013 Dr. Lou Shuman
- Employment Law: How to Minimize Risk and Stay Compliant in 2013 Ali Oromchian
- Google Juice Beyond Facebook: Using the Internet Effectively
   Dr. Larry Emmott
- The Social Media Rules of Engagement 2013
   Dr. Lou Shuman
- Dental Websites and the Smartphone Revolution: How Dentists Can Reach More Patients via the Mobile Web Naomi Cooper



New Orleans

American Dental Association ANNUAL SESSION

OCTOBER 31 - NOVEMBER 3, 2013



Register today at ada.org/session



Interested? Circle Product Card No. 75

**REPAIRS SALES TRAINING** 



# STAFF TRAINING

We'll get your practice in shape!

Practical hands-on classes to improve staff productivity and patient safety

- Handpiece & Sterilizer Maintenance
- Instrument Processing
- Operatory Systems—Vacuum Lines, Dental Unit Waterlines & Air Pressures
- CDC & OSHA Pain Relief
- 1 CE credit per course for each attendee!

TOTAL OF 4 CE

CREDITS

STAFF TRAINING, and register for an in-office course at our **NEW WEBSITE:** 

Get more info about

www.hayeshandpiece.com

Call 800-228-0521 to schedule an appointment!



**■** HOWTO

## GET ZIRCONIA RIGHT

Adjusting and polishing full-contour zirconia crowns using the LD0707 system from Komet USA.

by Frank J. Milnar, dds, aaacd Information provided by Komet USA.

Within the practice of restorative dentistry, all-ceramic restorations are quickly becoming the preferred choice of patients, dental laboratories and practitioners alike. The use of zirconium dioxide, in particular, has grown rapidly, making it one of the primary options often presented to patients. Many within the dental community view zirconia as the ultimate restorative material, offering a superb combination of strength, durability, biocompatibility and esthetics. Interestingly, although it is considered a ceramic, zirconia is a metal oxide exhibiting different properties from true ceramic materials currently in use, and it is harder and stronger than most metals used for crown and bridge procedures.<sup>1</sup> As such, it can be exceptionally difficult to adjust appropriately with standard instrumentation.

For the best results when working with zirconia, users should rely on instruments optimized for the high-strength material. Standard instruments often fail in these cases, requiring the operator to use multiple burs to adjust or polish a single restoration. In turn, if the instrumentation does not achieve a high luster on the restoration, the zirconia will be very unforgiving and antagonistic to the opposing dentition; therefore, a kit dedicated to high-strength ceramics offers the ideal solution. The LD0707 proprietary system from Komet USA offers the instruments necessary for adjusting occlusion and reconfiguring the luster of zirconia restorations.

The kit contains a range of spe-

cialized instruments engineered to

cut, finish and polish full-contour restorations fabricated of zirconium oxide, lithium disilicate, aluminum oxide and other pressed ceramics. The kit provides four ZR Flash Polishers  $^{\text{TM}}$  and three  $ZR^{\text{TM}}$  Diamonds, all conveniently organized and secured in a stainless steel, sterilizable bur block. These instruments feature distinct polishing and cutting characteristics that address the unique material properties of today's generation of high-strength

To re-contour, adjust or finish a zirconia crown, the ZR™ Diamonds are uniquely engineered with a permanently bonded, densely packed diamond layer. The coarse-grit diamonds provide an exceptional performance-to-service life ratio, and the mediumgrit versions are especially suitable

dental restoratives.

for a wide range of adjustment procedures. For preliminary and final polishing procedures, the ZR Flash Polishers™ smooth, polish and impart a high shine to zirconia in just two steps. The blue polisher is used for smoothing and pre-polishing, and the light gray polisher is used for high-shine final polishing.

The following case demonstrates the placement of a full-contour zirconia crown using the LD0707 Cut, Finish and Polish kit from Komet USA.













#### AT A GLANCE

- 1. A failed, 15-year-old PFM restoration on tooth No. 13.
- 2. Tooth No. 13 also displays a large amount of interproximal decay.
- 3. The final preparation, done with a series of Komet crown-prep diamonds.
- **4.** The final polyvinylsiloxane impression.
- **5.** The provisional restoration has been formed and seated.
- 6. The zirconia restoration created by Jenny Wohlbert, Master Ceramist at Valley Dental Arts, Stillwater, Minn— was received from the laboratory.
- **7.** The full-contour zirconia crown is ready for placement.
- 8. The medium-grit, eggshaped ZR379 FG-014 diamond bur was used to make the necessary adjustments.

#### KOMET USA LD0707 CUT, FINISH AND POLISH KIT **FEATURES**

- Designed to polish, cut and finish full-contour restorations, including those made of zirconia, lithium disilicate and other pressed ceramics
  - Includes four ZR® Flash Polishers and three ZR® Diamonds
    - Each kit comes with a sterilizable, stainless steel bur block



Komet USA kometusa.com 

888-566-3887

CIRCLE: RS NO. 77





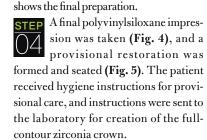
To read more about the different techniques to get the very best results from full-contour restorations, go to dentalproductsreport.com.











**Case presentation** 

decay (Figs. 1 & 2).

removed.

STEP The patient presented with a fail-

exhibited a large amount of interproximal

STEP Following injection of local anes-

STEP The tooth was prepared using a

series of Komet crown-prep dia-

and the KS3SC. Proper margins were

established, and an antimicrobial scrub was

applied to the preparation. The area was then thoroughly rinsed and dried. Figure 3

ing, 15-year-old PFM restoration

on tooth No. 13. The tooth also

thetic, the failing restoration was



The zirconia restoration was received from the laboratory

(Figs. 6 & 7). Note: All lab work in this case was created by Master Ceramist Jenny Wohlberg of Valley Dental Arts in Stillwater, Minn.; valley dentalarts.com.



STEP The crown was tried in, and articulating paper was

used to determine spots that required adjusting. The medium-grit, egg-shaped ZR379 FG-014 diamond bur was used to make the necessary adjustments (Fig.



Following adjustments, the crown was seated using Shofu's BeautiCem SA self-

The restoration was pre-polished with the blue, flame-shaped ZR Flash Polisher™ (94020C RA.040) (Fig. 9).

adhesive resin cement.



STEP Figure 10 demonstrates the finish achieved with the

pre-polisher.

STEP The final, high-shine polish was achieved with the light-gray flame- and cup-shaped ZR Flash Polishers<sup>™</sup> (Figs. 11 & 12).



**STEP** The final finish demonstrated optimal luster, showing the zirconia has been polished to an ideal finish (Fig. 13).



STEP The post-operative occlusal and buccal views (Figs. 14 & 15) demonstrated an ideal match

between the restoration and the adjacent teeth. Form, function and esthetics were restored.

# Closing thought

Today's aspiring clinicians benefit from gaining an understanding of the biomaterials that are used in modern restorative dentistry. By understanding how the materials are fabricated and how they can be adjusted, we are better able to select the right instrument for a given material. Dedicated systems such as the Komet® LD0707 Cut, Finish and Polish kit enable us to better serve our patients and, in turn, the practice of dentistry as a whole. This simple, dedicated system allows us to logically and predictably adjust high-strength ceramic restorations at chairside, helping clinicians to remain in step with advances in material science.

<sup>1</sup> Helvey G., Finishing zirconia chairside. Inside Dentistry. 2011;2(2):38-48. ●

# **ABOUT THE AUTHOR**



Dr. Frank J. Milnar is one of only 248 fully accredited dentists recognized by the American Academy of Cosmetic Dentistry. Operating out of two

clinic locations in the Minneapolis-St. Paul area, Dr. Milnar is co-founder of the Minnesota Academy of Cosmetic Dentistry, and he lectures with the U.S. Armed Forces. Internationally renown for esthetic and technical expertise, Dr. Milnar lectures around the world on restorative and cosmetic techniques. This is his first article written in partnership with Komet USA.



10. A view of the finish achieved with the pre-polisher.

9. The restoration was

flame-shaped ZR Flash

pre-polished with the blue,

Polisher™ (94020C RA.040).

- 11. Administering a final, highshine polish with the light-gray cup-shaped ZR Flash Polisher.
- 12. Administering a final, highshine polish with the light-gray flame-shaped ZR Flash Polisher.
- 13. A view of the final restoration, polished to an optimal luster.
- 14. Occlusal view of the final restoration and the adjacent teeth.
- 15. Buccal view of the final restoration and adjacent teeth.











**APPLYING** 

# SPIRIT 3000 in your practice

Compiled by RENEE KNIGHT
Information provided by Pelton & Crane.

The ergonomic **Spirit 3000** dental chair is designed to enhance the dental experience for both dentists and their patients. The chair's clean, contemporary design gives your operatory a sophisticated look while also creating a relaxing environment for your patients. **OPTIMAL EFFICIENCY:** The chair's back and headrest provide dentists with ergonomic efficiency and maximum access. A narrow back model 11.5 inches across the top offers optimal access to the oral cavity, while allowing dentists to maintain proper posture. The dual articulating headrest features the right pitch and adjustment capability, enabling dentists to precisely and comfortably position patients. The electronic swivel helps simplify chair operation. **PATIENTS WILL LOVE IT:** All Spirit 3000 chairs come equipped with Ergo-Soothe<sup>™</sup> technology, a fully integrated dental massaging system designed to help patients relax. Slow release foam and contoured armrests also help enhance the experience for your patients. **ERGONOMIC ARMRESTS:** The Spirit 3000's armrests slide to articulate with the angle of the backrest, keeping the patient's arms cradled in a natural position. They conveniently slide back and out of the way for easy patient entry

**YOU'RE IN CONTROL:** The arm supports feature dual integrated touchpads, giving dentists easy control of seat and back functions without moving out of position. The touchpads give dentists control of up to four chair positions, the electronic swivel brake and the optional dental light.

ADDED PLUS: The Spirit 3000 dental chair is available in designs with narrow or traditional backrests. All designs feature Advanced Comfort upholstery with seaming design or Asepsis upholstery for simplified infection control. ●





Comfortably position patients



**Dual integrated touchpads** 

and exit.

# Running Your Practice Is Not Easy! Getting NEW Patients Online Should Be.

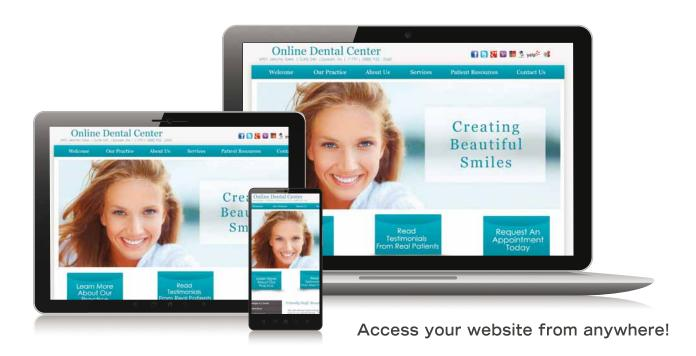






Thank you! Patients are finding me!





Why The Online Practice? Rave Reviews, Expert Support, Results-Driven Dental Marketing Team, Thousands of Beautiful Websites Designed, Millions of Potential Patients










# Yeah, we're going there.













Caesars Palace November 8 – 10, 2013

17-CE CREDITS

Are you coming?

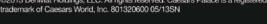
# Featured Speakers:

Dr. Lee Ann Brady Ms. Joanne Jones, RDH Dr. Christian Coachman Dr. Michael Kesner Dr. Martin Goldstein Dr. Ed Lowe

Dr. Lou Graham Dr. Louis Malcmacher Dr. Peter Harnois Dr. Michael Miyasaki

Call today, this event will sell out! 877-336-9672 or visit www.denmat.com/DE2013

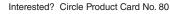
©2013 DenMat Holdings, LLC. All rights reserved. Caesars Palace is a registered trademark of Caesars World, Inc. 801320600 05/13SN





Official Media Partner









# MORE PRODUCTS TO GET THEM TALKING...



# A SMOOTH TRANSITION

How the Plustek MobileOffice Ad450 scanner can help a practice go paperless.



# Five Reasons to Buy

# **IMAGING SCIENCES** i-CAT FLX

Five benefits of this cone beam 3D system.



## **Patient Perspective**

## **HELPING PATIENTS ACHIEVE OPTIMAL ORAL** HEALTH

One patient's take on Oral BioTech's CariFree





# GROWYOUR PRACTICE WITH LASER DENTISTRY

Every dentist wants to stand apart and provide the best care possible. Laser dentistry can help you do that, from the excitement it provides to both dentist and patient to the free word of mouth marketing it's sure to inspire.

by renee knight

You want to provide the best care possible, and give patients a reason to come back to your practice. You need to find a way to set yourself apart, to get patients talking about your practice and the great experience they had while there.

We recently talked with two dentists who say incorporating laser dentistry into your practice is one way to make that happen. Not only has it set them apart, it's opened up new opportunities and helped renew their passion for what they do every day.

Here, Drs. Christopher Mast and Larry Cole describe their experience with the WaterLase iPlus from Biolase (biolase.com) and how laser dentistry has helped them grow their practices and better serve their patients.

**DR. CHRISTOPHER MAST,** Helena, Montana; 850 patients



When Dr. Christopher Mast opened his practice in Helena, Montana 10 years ago, he knew he needed to create a niche for himself, to find a way to stand out.


There hadn't been a new practice in town for at least 10 years, and Dr. Mast knew he'd have to offer something different if he wanted to succeed in Helena, where he earned his undergraduate degree. That's

why he decided to incorporate laser dentistry into his practice pretty

Today, patients travel from as far as 600 miles to see Dr. Mast, all because they know he offers laser dentistry. His patients have come to expect it, and are happy to tell their friends and family about the great experience they have at Mast Family Dentistry.

## Why lasers

Dr. Mast first incorporated laser dentistry into his practice about eight years ago, and added the Biolase WaterLase iPlus about a year ago. He



# The WaterLase iPlus

The dual-wavelength WaterLase iPlus all-tissue laser is said to deliver more power, control and versatility for experienced laser dentists. Reportedly able to cut hard tissue twice as fast as current laser systems, without the discomfort or risk of cross contamination associated with conventional drills, iPlus creates an optimal bonding surface. The unit also features an intuitive applications-based user interface with a large, high-resolution touch screen programmed with more than 50 factory-loaded procedure presets.

The iPlus with the proprietary 2780 nm YSGG technology is available in a dual-wavelength configuration with an integrated iLase 940 nm diode laser, or as a standalone unit. The completely wireless iLase will enhance the capabilities of the YSGG by providing a diode laser that can be used for unexpected soft-tissue cases in an adjacent treatment room, better control of bleeding, and the freedom to move around with no foot pedals or cords.

888-424-6527 • biolase.com

CALL: 888-424-6527 CLICK: biolase.com CIRCLE: RS NO. 81 SCAN:



The top 7 ways WaterLase will help turn a good practice into a great one: 1) Attracting new patients and retaining existing ones. 2) Minimally invasive class I, II, III, IV, VI with less anesthetic. 3) Subgingival class V caries and abfractions with gingivectomy. 4) Minimally invasive osseous crown lengthening. 5) Minimally invasive periodontal surgery. 6) Endodontics. 7) Aphthous and herpetic lesions.



# PRODUCTS IN PRACTICE

MARKETING

# Ready to incorporate laser dentistry into your practice?

Dr. Christopher Mast suggests "diving in head first." Get the training you need to build your confidence and skill set, and you'll quickly see the benefits lasers can bring to your practice. "If you look at it every morning and you're scared of it that's how's it's going to be forever. If you have it out and you pick it up and use it it's way easier," Dr. Mast said. "Part of that is education and training, and part of that is just being excited to use it."

loves how clean and precise lasers are, and the fact that patients leave his practice with far less trauma and swelling. In the time he's used lasers in his practice, he hasn't administered any shots to children who need fillings, which is a huge benefit for both the children and their parents.

"Lasers are part of a minimally invasive philosophy of care," Dr. Mast said. "If you have something like a DIAGNOdent, you can get the angle of a cavity going into the tooth and you can take it out with a precise instrument. You're saving tooth structure by having that kind of precision and accuracy. That's beneficial to me and it's beneficial to my patients."

# Talking to patients about laser dentistry

Most patients are receptive to laser dentistry, Dr. Mast said, and it's even why many patients are attracted to his practice. Even so, there are some patients who are leery, and think of lasers as sci-fi Star Wars tools. Dr. Mast takes the time to educate his patients about laser dentistry, and all the benefits that come with it, from not needing shots, to less trauma to shorter procedure times.

"I just explain all the different things about how it works and why it's better for them and people get really excited about it," Dr. Mast said. "If you do a filling on a kid and then have the parents back to see how it works, it's enough to convince them that lasers are pretty cool."

# Getting the word out

If you offer laser dentistry, you have to find a way to let people know about it. Dr. Mast has advertised on TV as well as in print and online, and has advertisements on his practice windows to let patients

know he's a WaterLase dentist, but none of those advertising efforts compare to word of mouth.

"In the end the best marketing is that mom who walks out of here and is like, 'wow that was awesome. My kid came in and had three cavities filled, didn't need a shot and didn't feel weird or groggy after," Dr. Mast said. "To have people tell me I need to be meaner to their kids because they want them to remember how this was so they don't get more cavities, those responses have been the best marketing for us. Moms tell other moms."

# New opportunities

The WaterLase enables Dr. Mast to perform procedures he couldn't otherwise perform, which means patients don't have to travel to a specialist an hour away to get work done. He's able to do procedures that may have taken multiple visits in the past in one day, and he can take care of problems in seconds, problems that patients have lived with for years because they didn't want to go through surgery.

"It's allowed me to look at the bigger picture instead of saying you have to go to a specialist. Now it takes me 10 seconds to take a lesion off the side of a cheek and it won't bleed. It's made having lasers more exciting," Dr. Mast said. "You charge for the exam and whatever it is you're taking care of, and it only takes you 30 seconds to a minute. The money is great, but the person walks out of the practice and says he's been waiting to do that for years, but was scared and now it's done. Then that patient talks about it at work. That kind of growth and marketing you just can't do any other way."



Interested? Circle Product Card No. 82

# Get Connected

# **VISIT**

# **DENTAL PRODUCTS REPORT**.COM





# **DR. LARRY COLE,**Gilbert, West Virginia; 5,000 patients



After 25 years in the field, Dr. Larry Cole needed something to help revitalize his passion for dentistry.

He found that when he attended a CE course on laser dentistry. He walked away impressed with the technology, and after doing a little research on his own he decided it was

just what his small rural practice needed.

Since incorporating Biolase's WaterLase iPlus into his practice about six months ago, he's expanded his procedure offerings and now is able to treat children he once turned away.

"It's really well received," Dr. Cole said. "It's less stressful for me and less stressful on them."

# Talking to patients about laser dentistry

Patients have been very receptive, Dr. Cole said, and have come to expect laser dentistry when they walk into

his practice. Dr. Cole puts any fears at ease by demonstrating how the laser works, and he even lets patients put their hand out as the laser is running to show them it doesn't hurt. He explains there's no anesthetic involved with laser dentistry, which is a huge plus for patients who just don't like that numb feeling or needles.

## His patients love it

The fact that Dr. Cole offers more procedures now is a huge benefit for the patients he treats in his small town. The nearest specialist is an hour-and-a-half away, so knowing they don't have to make that drive and go to another dentist for treatment just gives his patients another reason to love his practice. The more you can offer your patients, the better it is for you and your patients, Dr. Cole said, and patients are happy to tell family and friends about the great experience they had at Dr. Cole's practice and the technology that made it possible.

"It's amazing how many patient referrals I get from people who have told family or friends about the laser and how they like it," Dr. Cole said. "I get a lot of people with dental phobias who want to come in and have laser procedures done."

Dr. Cole also has done some traditional advertising to let his small community know he now offers WaterLase laser dentistry, but he's also found the best advertising

# Find your passion again

Feeling burnout out from the day to day? Laser dentistry may be the answer.

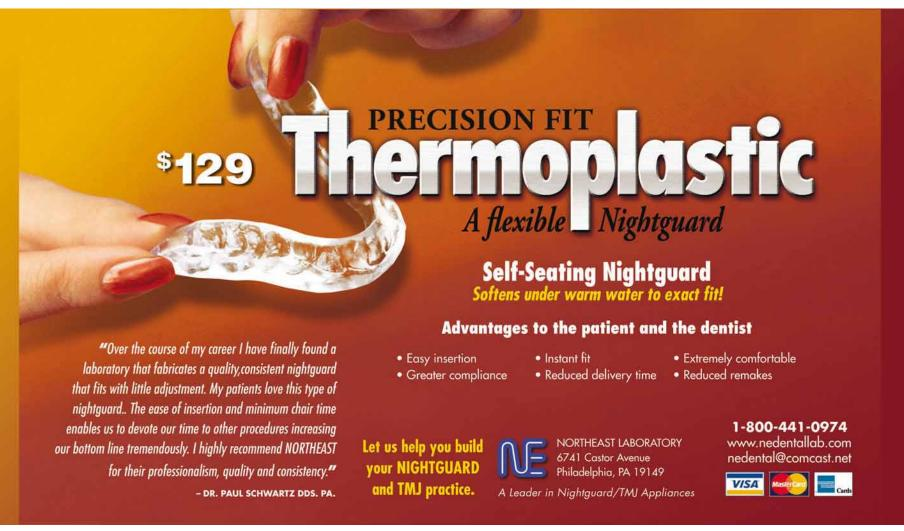
"It's just given me something new to appreciate and to learn and to use," Dr. Cole said. "This has brought my enthusiasm level up."

comes from excited patients who talk to family and friends about the new technology Dr. Cole incorporated into his practice.

## It's worth the investment

The economy still isn't great in Gilbert, Dr. Cole said, but the initial expense didn't deter him from making the investment in a WaterLase all-tissue laser. It's not only renewed his excitement for what he does every day, but it's also opened up new doors in terms of what he can offer his patients.

"For GPs in small areas, it's actually a practice builder," Dr. Cole said. "It's more exciting for me and I just love doing it. I'm doing more procedures than I was before. I'm incorporating more perio procedures. I do a lot more pediatrics. It's just a win-win." ●



Interested? Circle Product Card No. 83

# Everything you need in a laser....for \$2,495.

# Introducing SOL Soft-tissue Diode Laser

**PORTABLE CUSTOMIZABLE UNBEATABLE VALUE** 

# How many technologies in dentistry can perform...

- Gingivectomies
- Treatment of Apthous ulcers
- Tissue retraction for impressions
- Sulcular debridement
- Frenectomies
- Removal of fibromas
- Operculectomies
- Hemostatic assistance
- Soft-tissue crown lengthening
- Excision and incision of biopsies
- Plus many other FDA-cleared applications

for \$2,495?





**PORTABILITY** for convenience



**DISPOSABLE TIPS** set up time



PREMIUM 3+ HR BATTERY for less downtime



PROGRAMMABLE PRESETS for ease of use



**BLUE AIMING** for enhanced visibility



To beam up to SOL. Call 888.325.5002 or visit denmat.com.



# A SMOOTH TRANSITION

How the Plustek MobileOffice AD450 scanner helped this pediatric dental center to go paperless.

Information provided by Plustek USA

Pediatric sedation dentistry in a surgery center like Hapy Bear Surgery Center, requires more paperwork than a normal dental office because treatment is both dental and medical.

Jeremy Pierson, Chief Information Officer for Hapy Bear Surgery Center, started researching ways to better handle the paperwork and become compliant with Electronic Health Records (EHR) requirements stipulated in the Affordable Care Act. After much research he decided to purchase four Plustek MobileOffice AD450 scanners (plustek.com/usa). Because there was limited space at the front desk and in the consultation and exam rooms, the scanner's small footprint was one of the primary deciding factors when making the purchase.

## The benefits

The Hapy Bear facility now has 100 percent electronic patient records. While most dental/medical offices require rooms of shelving for paper files, they do not.

Before each procedure at Hapy Bear, pediatric patients and their parents are taken to a consultation room where they speak with the dentist and anesthesiologist, ask questions about the procedure, and complete and sign necessary paperwork.

Because a signed copy of all the paperwork must be sent home with the patient/parent, a staff member used to have to run to the photocopier to make a copy for the parent. This wasted time, was very cumbersome, and not very professional. Now with small

# ABOUT HAPY BEAR SURGERY CENTER

Hapy Bear Surgery Center is a pediatric sedation dental office that provides general anesthesia to dental patients referred to them by more than 200 dental offices. Hapy Bear has served patients in the Central Valley of California since 1997. In 2010 they moved into a brand new, state-of-the-art surgery center that provides a spacious, comfortable, kid-friendly environment.

scanners in each room, identification cards, medical insurance cards, and all paperwork is instantaneously scanned into Hapy Bear's computer system and handed directly back to the parent.

Plustek's TWAIN driver was another major selling point. Hapy Bear uses Dentrix, which requires a TWAIN scanner to interface directly into its Document Center. It only requires one click on the computer screen to complete the entire scanning process, eliminating the need for extensive staff training.

"Using the little Plustek scanners has solved several problems for us, including our space issues. We needed a small unit that could fit on a desk and be unobtrusive," Pierson said. "Quick and simple scanning has also helped us significantly streamline our patient flow, helped us to become fully compliant with EHR requirements, and helps us project the image of the state-of-the-art, top of the line facility that we are."

Becoming fully EHR compliant was an important step for Hapy Bear Surgery Center. They became eligible for the Medicare and Medicaid Electronic Health Record Incentive Program providing \$21,500

per doctor to help cover the costs of converting to the EHR system. They also are eligible to receive \$8,500 per doctor each year for the next five years as they show meaningful use of their EHR system. The Plustek scanners form an integral part of that system.

# Putting parents at ease

Parents often feel a lot of anxiety when taking their child to a sedation dental office. Parents want to be assured their child is being treated in a well-run, state-of-the-art facility that meets the highest standards of State and Federal compliance. By using the Plustek MobileOffice AD450 scanners, Hapy Bear surgery continues to provide a smooth and seamless experience to their patients, while assuring the parents the highest standards of care are being met and surpassed.

CALL: 714-670-7713 CLICK: plustek.com/usa CIRCLE: RS NO. 85







# HERE'S SOMETHING ELSE THAT CAN HELP—

A high-quality curing light, like the Bluephase Style from Ivoclar Vivadent (ivoclarvivadent.com)

# Cementation made easy

BISCO'S eCEMENT™

# ADHESIVE CEMENTATION SYSTEM FOR LITHIUM DISILICATE RESTORATIONS

Compiled by RENEE KNIGHT Information available at bisco.com.



## Easy removal of excess cement

with extended gel phase and less light sensitivity resulting in ease of use and great handling.

Low film thickness ensures the restoration will be completely seated, including all of your veneers.

Multiple shades of light-cured cement with virtually no shade change upon polymerization, allowing for a natural looking restoration and providing optimal esthetic qualities for years to come.

CALL: 800-247-3368 CIRCLE: RS NO. 86 SCAN:



\*IPS e.max is a registered trademark of IVOCLAR VIVADENT Inc. *e*CEMENT™ is a trademark of BISCO Inc. There is no sponsorship, affiliation or connection between BISCO Inc. and Ivoclar Vivadent Inc.

## AFTER YOU BUY, BE SURE TO HAVE

Protective liner
Cleansing agent
You can find these @
products.dentalproductsreport.com.

BISCO's TheraCalLC



BISCO's Cavity Cleanser







# HERE'S SOMETHING ELSE THAT CAN HELP—

Digital intraoral imaging, such as the DEXIS™ Digital X-ray System (dexis.com) can also help dentists gain highly diagnostic radiographs.

# Scan, plan, treat

# IMAGING SCIENCES I-CAT® FLX CONE BEAM 3D SYSTEM

Compiled by STAN GOFF
Information available at i-cat.com.

0

Visual iQuity™ image technology **provides i-CAT's clearest images, both 3D volumes and 2D panoramic\*,** for use in planning and treatment for implants and restorations, oral and maxillofacial surgery, orthodontics, plus TMD and airway disorders.

QuickScan+ allows for a full-dentition 3D scan at a lower dose than a 2D panoramic image.\*

SmartScan STUDIO's touchscreen interface and integrated acquisition system yields more control and workflow flexibility by allowing the clinician to easily select the appropriate scan for each patient at the lowest acceptable radiation dose.



Comes with the **full-featured Tx STUDIO™ optimized treatment planning software** that provides immediate access to integrated treatment tools for implant planning, surgical guides, and other applications.

Becoming a part of the renowned i-CAT network **brings the benefits of i-CAT quality products, service and educational opportunities** that add value to the practice.

CALL: 800-205-3570 CIRCLE: RS NO. 87 SCAN:



## AFTER YOU BUY, BE SURE TO HAVE

Patient x-ray protection
Adjustable viewing for patient education
You can find these @ products.dentalproductsreport.com.

DUX Dental Xenolite™ Apron



Pelton & Crane's Flexible Monitor



\*Data on file





# HERE'S SOMETHING ELSE THAT CAN HELP-

A caries detection aid that also serves as a patient education tool, such as the Spectra from Air Techniques (airtechniques.com).

# Optimized fluoride delivery

# PREVIDENT® 5000 BOOSTER PLUS

# FROM COLGATE® ORAL PHARMACEUTICALS

Compiled by RENEE KNIGHT
Information available at colgateprofessional.com.

0

PreviDent 5000 Booster Plus contains 1.1% sodium fluoride, **delivering approximately 5 x the ppm fluoride of regular toothpaste**.

The gel features FluoriGard™ technology, which has been shown in *in vitro* pH cycling studies to provide better remineralization after 10 days and unsurpassed remineralization after 20 days.¹ This optimized fluoride delivery system produces a temporary shift in pH, favoring remineralization and fluoride uptake in the oral cavity.

Colgate
PreviDent
5000 ppm

BOOSTER
PLUS
1.1% Sodium Fluoride
PRESCRIPTION STRENGTH
TOOTHPASTE
FRUITASTICTM

3.4 FL OZ (100 mL)
RX ONLY

*In vitro* studies show PreviDent® 5000 Booster Plus delivers an **86% improvement in enamel fluoride uptake** versus the previous PreviDent 5000 Booster formula.²

PreviDent 5000 Booster Plus contains **tricalcium phosphate** and is available in 3.4 fl.oz. (100 mL) bottles, in Spearmint and Fruitastic™ flavors.

The **liquid gel formula enables faster fluoride dispersion** versus paste-form prescription toothpaste.<sup>3</sup>

## REFERENCES

- 1. Data on file; Colgate-Palmolive, 2012. In vitro pH cycling model after 10 and 20 days.
- 2. Data on file; Colgate-Palmolive, 2012. In vitro standard method for enamel uptake.
- 3. Joziak MT et al. Comparison of enamel fluoride uptake and fluoride release from liquid and paste dentifrice. J Dent Res. 2003; 82 (Sp issue). Abstract 1355.

CALL: 800-2COLGATE CIRCLE: RS NO. 88 SCAN:



## AFTER YOU BUY, BE SURE TO HAVE

An option for sensitive teeth
An option for patients with dry mouth
You can find these @
products.dentalproductsreport.com.

Colgate's PreviDent 5000 Sensitive



Colgate's PreviDent 5000 Dry Mouth





# QUIPMENT FOR SALE

# Aging Assets?

Save your Investment. We can make your dental chairs and stools look brand new.

# Replacement Upholstery





SUPERIOR\_UPHOLSTERY

Search



www.superiorupholstery.com

888-548-7282



# DENTAL SUPPLIES

# The Best Solution Is The Best Advice



50 burs \$1.09 Each 100 burs \$.99 Each

**Majestic Introduces** 



A&M Instruments, Inc.

Alpharetta, Georgia

Almost 50% of U.S. adults suffer from sensitive teeth. Now you can offer your patients a totally new and unique way to instantly put their tooth sensitivity to sleep. Just one treatment of Senzzzzz **Away**<sup>®</sup>, the newest innovation from Majestic Drug Co., Inc., has been clinically proven to eliminate tooth sensitivity for up to six full months. Senzzzzz Away® is the exciting new addition to the Tooth Desensitizer category and is available now. Please let your patients know!



# The Best Solution Is The Best Advice

**Majestic Introduces** 





For more information, call 1-800-238-0220 or visit our website at www.majesticdrug.com

Your patients are constantly looking for new ways to keep their teeth and gums healthy and clean throughout the day without having to resort to carrying a toothbrush with them everywhere they go.

Proxi-Plus® is the newest innovation in this category. Proxi-Plus® is a single use, hygienic interdental brush with a bonus flosser on the end. Each pack has a month's supply (30 brushes) and a very competitive price. Proxi-Plus® is available now. Please let your patients know!



Search for the company name you see in each of the ads in this section for FREE INFORMATION!

For more information, call 1-800-238-0220

or visit our website at www.majesticdrug.com

# FINANCIAL SERVICES

# WHOLESALE PRICING

# CREDIT CARD PROCESSING PROGRAM



INTERCHANGE % RATES GO AS LOW AS

- FREE Placement, Credit Card Terminal Wireless/Land Line/
  - Wireless/Land Line/ High Speed/Dial-Up
- Integrate with your current POS
- Free Paper\*\*
- No set-up fee
- Check Services Available
- Early Termination Fee with your current processor? NAB will reimburse your business up to \$295\*\*



ENROLL NOW - CALL A SPECIALIST TODAY! 866-481-4604





orth American Bancard is a registered ISO/MSP of HSBC Bank USA, National Association, Buffalo, NY and Wells Fargo Bank, N.A., Walnut Creek, CA. merican Express requires separate approval. \* Durbin regulated Check Card percentage rate. A per transaction fee will also apply. \*\*Some restrictions apply.

# FINANCIAL SERVICES

BANKERS Search



BANKERS HEALTHCARE GROUP, INC.

Financing for Healthcare Professionals

# Get the cash you need without leaving your patients.

- \$150,000 unsecured and hassle free
- Affordable, fixed-rate terms up to 10 years
- Programs for all credit types
- No upfront fees
- E-Signature loan funding
- Loans will not appear on personal credit report



**Debt Consolidation** 

**Taxes** 

**Emergency Cash Fund** 

For your custom loan proposal in 48 hours CALL (877) 688-1819 or VISIT www.bhg-inc.com/DP10



reach your financial goals.

Our Team (left to right):

Walter K. Herlihy, CLU®, ChFC®, CFP® Medical Economics, Best Advisors 2010 - 2012 Dental Practice Report, Best Advisors 2011- 2013

Sabina T. Herlihy, Esq., Massachusetts

Robin Urciuoli, CPA, CFP®

Linda B. Gadkowski, CFP® Medical Economics, Best Advisors 2004 - 2012 Dental Practice Report, Best Advisors 2011-2013

Michaela G. Herlihy, CFP®

Peter Deschenes, Office Manager






# Beacon Financial Planning, Inc.

Offices in Easton, Hyannis, Wellesley and Boston, Massachusetts Phone: 888-230-3588 E-mail: Walter@Beaconfinancialplanning.com

www.Beaconfinancialplanning.com

## LAB SERVICES



## ABORATORY SERVICES



# Wonder what these are?

COMPANY NAME



Go to dentalproductsreport.com/products and enter names of companies with products and services you need.

marketers, find out more at: advanstar.info/searchbar

DENTALPRODUCTSREPORT





Search for the company name you see in each of the ads in this section for FREE INFORMATION!

# MARKETPLACE

# **PRODUCTS & SERVICES**

# CONSULTING

## **Need a Solution to Increase Hygiene Production?** "Do-It-Yourself " Hygiene Department Consulting Kit offers several solutions for your PRACTICE, your TEAM

and your PATIENTS! For a fraction of the cost of an in-office consultation, you can have all the tools you need to implement a solid perio program on your own!

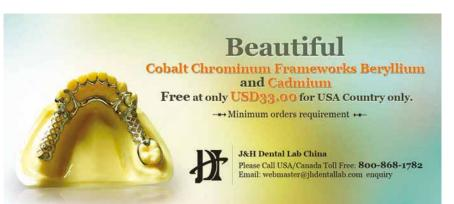
- 1. Double hygiene PRODUCTION by increasing the variety of hygiene services
- 2. Help your PATIENTS achieve better oral health
- 3. Get the ENTIRE OFFICE revitalized and on the same page!

You've waited long enough! Get started TODAY!



www.PerioAndBeyond.com 267-241-5833 Colleen@PerioAndBeyond.com

# **CROWNS**



# **EQUIPMENT FOR SALE**



From the basic to the advanced Zoll-Dental can fill all your instrument needs.

**HANDPIECE** 

For A Catalog Call: 1-800-239-2904 View it on the web! www.zolldental.com

A USA Manufacturer! Full Retipping & Resharpening Service!

# **EDUCATION**



SEMINARS IN PARADISE Christmas / New Year's Crusie - NCL Epic - R/T Miami

December 28, 2013 - January 4, 2014 Sailing to St. Maartan, St. Thomas & Nassau



Easter Week Eastern Caribbean Cruise: From Miami - April 13 - 20, 2014 - RCCL 4th Of July Week Eastern Mediterranean Cruise: From Venice - June 28 - July 5, 2014

Foot Operated Faucet Control

abinet Mount construction.

- Hands free control of hot or cold

water, press both pedals for warm

- Stainless Steel for harsh environments and washdown conditions.

- Easy to install on existing or new

1-888-729-3053

www.FootFaucet.net

- Multiple quantity discounts.

# Last Chance 16 CE Functional Occlusion: The Fundamentals of **Predictable Esthetic Dentistry** Neeraj Kahann, D.D.S **Additional Seminar Cruises:** President's Week Western Caribbean Cruise: From New Orleans - Feb. 16 - 23, 2014 Mid-Summer Week Bermuda Cruise: From New York - July 27 - Aug. 3, 2014 www.DrTravel.com 800-436-1028 **EQUIPMENT FOR SALE** dentalmodelsanddesigns

tient Education & Training Models

Call or e-mail for free catalog

973.472.8009 • 888.658.3660

david@dentalmodelsanddesigns.com

• Crown & Bridge

 Overdentures Treatment Acceptance

• Implants

# **EQUIPMENT FOR SALE**




# FINANCIAL SERVICES

# You Sell, We Lend, You Grow Patient Financing Made Easy

- More Approvals (A, B & C Credit)
- Quick Decisions
- Low Monthly Payments
- Fast Funding To Your Practice

www.helpcard.com • 877-834-0550

# **IMPLANTS**



**CLASSIFIED WORKS** 

Click or Call Today!

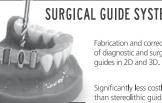
BillsForDrills.com 1-855-544-1900

1. Request FREE Postpaid

**Shipping Box & Send Items** 

2. Approve Our Offer

3. You Get CASH



Fabricated in-office or

PLACE WITH CONFIDENCE. www.deplaque.com 800.314.0065

START WITH PRECISION.

DéPlaque

# **PRODUCTS & SERVICES**

# INFECTION CONTROL



# LAB/OPERATORY PRODUCTS



Toll Free (888)281-8850

# **Asepto Systems**

Products for Infection Control

# Asepto-Sol

Impression/Gypsum Disinfectant

# Safe-Seal

Lab Transport Bags

# **Odo-Gard**

Deodorizer/Cleaner CONTACT DEALER

57 Ozone Avenue, Venice, CA 90291 Tel (310) 396-8271 • Fax (310) 396-7702 E-mail: asepto@verizon.net Internet URL Address: http://www.aseptosystems-dc.com

For Advertising Rates or Information, Call Linda Barrier 800.225.4569 ext. 2701

# LAB/OPERATORY PRODUCTS



Repeating an ad ENSURES it will be seen and remembered!

# **LAB SERVICES**

American Eagle Dental Lab

(888) 609-2622 www.EagleDentalStudio.com

# THIS MONTH SPECIAL Zirconia Layered with Porcelain

- **7** PFM Non Precious \$45
- TCS Flexible \$99 **▼ IPS e.max** Pressable \$79
- **7** Full Contour Zirconia \$75
- Partial Denture \$135 ▼ Full Denture \$130

COMPLETE DENTURES from \$99\_00 Flexible Partials - \$149 **Mission Dental Laboratory** D Box 9420, Shawnee Mission, KS 66201

Or call toll-free: 888-305-4142

Marketplace Advertising CAN WORK FOR YOU!

# **MISCELLANEOUS**



# **PRODUCTS**



# Know who is reading your catalog.

# **Introducing Advanstar's Custom Digital Solutions.**

Stop spending time and money sending out expensive print catalogs and company brochures that may never be read.

# Open up new markets.

Place your digital catalog on one of our trusted industry publication's websites and receive monthly impression exposure.



# **Go Digital Today!**

**Contact Your Sales Rep** 1 (800) 225-4569

# MARKETPI ACE

# **PRODUCTS & SERVICES**

# DENTALPRODUCTSREPORT

# Content Licensing for **Every** Marketing Strategy

Marketing solutions fit for:

- Outdoor
- Direct Mail
- Print Advertising
- Tradeshow/POP Displays
- Social Media
- Radio & Television

# **Logo Licensing** Reprints | Eprints **Plaques**

Leverage branded content from Dental Products Report to create a more powerful and sophisticated statement about your product, service, or company in your next marketing campaign. Contact Wright's Media to find out more about how we can customize your acknowledgements and recognitions to enhance your marketing strategies.

For more information, call Wright's Media at 877.652.5295 or visit our website at www.wrightsmedia.com

# **PROFESSIONAL SERVICES**

# DENTAL ON-HOLD MESSAGE PROGRAM TURN ON HOLD TIME INTO ADVERTISING TIME! Promote Your Practice and Provide Callers with Valuable Information Inform, educate & motivate your clients Promote services · Present a professional image Reduce caller hang up Hours, location and di · Easy to use Digital playback eq also available 1-800-233-6356 Productions www.onholdprod.com



We specialize in rebuilding Star, Kavo, Midwest, NSK, Champion, Bien Air, & more...

We can rebuild turbines for only \$79.95. including shipping (both ways).

COMPLETE HANDPIECE REPAIR!

We Sharpen and Retip Instruments 888.411.6933 www.wisedentalrepair.com

MARKETPLACE ADVERTISING

# **TURBINES**



## **TURBINE REPLACEMENTS**



# CLASSIFIEDS CAN**WORK FOR YOU!**

**Doctor Direct Sales** 26985 Brighton Lane

Lake Forest, CA 92630

# DISABILITY CLAIMS ADVICE PROVIDED

ART FRIES, RHU friesart@hotmail.com 1-800-567-1911 • www.afries.com

# **REPAIRS**



# Marketplace Advertising Can Work For You !

Reach highly-targeted, market-specific business professionals, industry experts and prospects by placing your ad here!

Please Contact Linda Barrier 1-800-225-4569 ext. 2701

# HELPING PATIENTS ACHIEVE OPTIMAL ORAL HEALTH

How CariFree treatment helped this patient finally realize a healthy mouth she isn't afraid to show off.

Compiled by RENEE KNIGHT

**SUSAN KLATZ BEAL** 

PATIENT OF DR. DINO
MANTIS AND DR. JON HOWEL

In 2011, Susan Klatz Beal had a lot of dental problems that required major reconstruction, problems that would lead to 5 front teeth crowns.

But that wasn't the only treatment she'd need. When her dentists, Dr. Dino Mantis and Dr. Jon Howell, tested the acid level in her mouth, they found it was very high—as was the level of bacteria. That's when they decided to start Susan on CariFree treatment. Since then Susan has used CariFree CTx3 Rinse, CTx3 Gel, CTx2 Xylitol Gum, and CTx4 Treatment Rinse.

Here she tells us about her experiences with these products and how they helped improve her overall health.

Q: Do you know what caused this?

A: Not really, but the bacteria has caused major problems, including several infections in the canal of a tooth that anchored a bridge (the bridge has been in place for 11 years), one of which tested positive for both Staph and Strep. I later had another infection in the back anchor tooth. The bacteria and acid were eroding the enamel, making me more prone to caries and other problems, and compromising the integrity of the tooth structure.

**Q:** What have you learned about the caries disease process?

A: I didn't know that bacteria and acid could cause such serious problems, and I didn't know that even though I brush regularly, sometimes that isn't enough. I also learned genetics can be a factor. That explained how I was still getting caries and contracting infections even though I was taking such good care of my teeth.

**Q:** How has the treatment process changed your condition?

A: My mouth feels much healthier, much cleaner, I have fewer caries, and with the exception of the things that I can't control (like infections) I do notice that I have much less plaque, and my dentist is finding far fewer problems during my twice yearly exams.

**Q:** How has this changed the way you view dentists?

A: I like dentists now. Anyone who can free me of miserable pain is a hero in my book. Both of my dentists have helped me learn how to take better care of my mouth, even if that means that they don't get as much business from me—other than for regular twice yearly visits, cleaning and check-ups.

**Q:** Do you think CariFree and risk assessment should be standard in dental offices?

A: Absolutely. I had no idea that even though I was drinking diet soda, the acid was eroding my teeth and messing up the pH balance of my mouth, and that could make me more prone to caries and other problems. I love how healthy



# Oral BioTech

# **CTx4 Treatment Rinse**

CTx4 Treatment Rinse is designed to treat the cariogenic plaque biofilm, reduce the overpopulation of cariogenic bacteria, and neutralize oral pH. Intended for use by patients diagnosed to be at-risk for caries.

SCAN:



my mouth feels, and when my mouth feels that great, it's only natural that I'd want to take better care of my teeth. The way I see it, if all dentists did an assessment, patients would better understand some of the lifestyle habits they engage in that may be compromising the health of their mouth, and by extension, their teeth.

**Q:** Do you think there are patients who would benefit from risk assessment who can't access it?

A: Yes, mostly because of the cost and lack of knowledge. People don't realize there is an important correlation between oral health and overall physical health. A healthy mouth may alleviate other health problems in the process. It did for me!

**Q:** What else would you like people to know about your story?

Tx4 Treatment Rinse

A: I've pretty much had to have the entire top of my mouth reconstructed because of caries, bacterial infections and other issues. I had amazing crowns constructed for my five front teeth (using the Kois Center technology and procedures.) I used to refuse to have pictures taken because I was embarrassed of my smile. As a writer, avoiding photos is almost impossible because I need to have pictures of myself to accompany my bios. My mouth feels so nice now that I love to show off the new work.

		YES! I want to EMBRACE PERFORMANCE! Please call me to set up an in-office demonstration of KaVo Master Series Handdpieces!	YES! I want to WIN a FREE Master Series Handpiece
		Simply fill in all details below to enter for a chance to win. (All fields must be completed in order for yo	our entry to qualify for a chance to win.)
		Practice or Doctor's Name	GP or Specialty
	<b>3</b>	Street Address	
	20MF	City, State, ZIP	Dealer/Branch
<b>8</b>	XDR •	Phone	
i i	o m	E-Mail	///
GENTLEsilenc		KaVo Master Series Handpieces (up to \$3299.00 in retail value). To enter to win, simply fill out this card and mail it in. Drawings held 12/31/13. Good luck!	KaVo. Dental Excellence. www.kavousa.com





KaVo. Dental Excellence.

NO POSTAGE NECESSARY IF MAILED IN THE UNITED STATES

# BUSINESS REPLY MAIL

FIRST-CLASS MAIL PERMIT NO. 609 CHARLOTTE NO.

POSTAGE WILL BE PAID BY ADDRESSEE

DPR\_KaVo\_Master\_Aug\_13 KaVo 4425 ALEXANDER DR STE 100 ALPHARETTA GA 30022-9915

անիդիդովիիովիարիարիկուտնունդակիկուկիրակիկ

# KaVo is the Best at the Right Price

Experience superior performance and lasting quality all at a price that is right for you. Go to WWW.TRYKaVo.COM to start your free trial today!





























KaVo. Dental Excellence.

888-ASK-KAVO · www.kavousa.com



# There are 60 ideas to the hour.

Not a minute passes without Komet® innovators working to improve our products and performance. Our days are spent developing, perfecting, and testing new products and techniques, demanding excellence each step of the way.

Every day. Every hour. Every minute. Satisfaction comes only when we can honestly say that we've set a new milestone — and then we start working toward another with the next tick of the clock.

